

District Health Assessment for Multiple District 1 through April 2021

MTERNATIONAL TO				Clubs							Mem	bership				Member	Strength	1	Cancella	tion	Re	ports	Finance	Le	eadership
Status District Numbe Name of Month in Status	r Clubs	Clubs in Status Quo	Clubs		Clubs	Clubs	Net	Current Members In Active Clubs	Members	Current Total Members Count		Net YTD (in Drop Act	cludes ive and	YTD NetGrowth% (includes Active and Status Quo)	Months Ago		% of Clubs with less than 20 members	Cancelle Club	ed Lost Due to	% of Clubs Cancelled for Non-Financia I	% No MMR in 3 Months	% No Officer Report in 12 months	% of Clubs with balance 90+ days	Number of Zone Chairs Recorded	Number District of Officers Region Vacancies Chairs ** Recorded
1 A	73	0	73	0%	3	1	2	1684	0	1684	204	230	-26	-1.52%	1,829	23	56%	6	10	100%	36%	0%	12%	14	6
1 BK	62	0	62	0%	0	1	-1	1796	0	1796	75	121	-46	-2.50%	1,912	29	42%	61	0	100%	31%	8%	16%	8	0
1 CN T(24	33	0	33	0%	1	1	0	977	0	977	104	96	8	0.83%	978	30	30%	69	10	100%	30%	0%	6%	5	0
1 CS T(24	26	0	26	0%	0	2	-2	596	0	596	4	65	-61	-9.28%	668	23	54%	80	36	0%	65%	8%	8%	0	0 2nd VDG
1 D	50	0	50	0%	0	3	-3	1553	0	1553	67	159	-92	-5.59%	1,736	31	24%	63	45	67%	34%	0%	0%	2	0 GLT
1 F T(24	31	0	31	0%	0	0	0	871	0	871	40	68	-28	-3.11%	919	28	32%	0	0	0%	35%	6%	0%	10	2
1 G T(24	37	0	37	0%	0	0	0	809	0	809	22	50	-28	-3.35%	845	22	46%	0	0	0%	32%	0%	16%	7	0 2nd VDG
1 H T(24	39	0	39	0%	1	0	1	955	0	955	76	64	12	1.27%	967	24	49%	0	0	0%	26%	10%	10%	8	0 1st VDG
1 J	57	0	57	0%	2	1	1	2065	0	2065	130	186	-56	-2.64%	2,136	36	23%	1	19	100%	33%	11%	16%	8	1
1 M	58	0	58	0%	0	1	-1	1416	0	1416	78	158	-80	-5.35%	1,521	24	45%	82	38	100%	0%	0%	5%	9	0
	466	0	466	0%	7	10	-3	12722	2 0	12722	800	1197	-397	-3.03%	13,511	27	40%	57	158	70%	30%	4%	10%	71	9

District Health Assessment for Multiple District 2 through April 2021

			Clubs							Meml	bership			Membe	er Strength	1	Cancella	tion	Re	ports	Finance	Le	eadership
Active Clubs	Clubs in Status Quo	Clubs	Quo Clubs n Financial	Clubs	Cancelled Clubs	Net		lembers	Total		Net(YTD (inc Drop Acti	ive and Active	wth% Count des Montl and Ago	12 Membe s Count	r Clubs with less	Cancell Club	ed Lost Due to	% of Clubs Cancelled for Non-Financia I	% No MMR in 3 Months	% No Officer Report in 12 months	% of Clubs with balance 90+ days	Number of Zone Chairs Recorded	Number District of Officers Region Vacancies Chairs ** Recorded
34	0	34	0%	4	6	-2	1087	0	1087	164	199	-35 -3.1	2% 1,1	32	44%	43	97	0%	26%	0%	12%	3	0 1st VDG,2nd VDG,GLT,GM ,GST
38	0	38	0%	0	4	-4	1107	0	1107	85	150	-65 -5.5	5% 1,1	29	53%	24	41	50%	34%	11%	13%	0	0 GLT,GMT,GS
33	0	33	0%	0	0	0	691	0	691	86	84	2 0.2	9% 7	21	67%	0	0	0%	36%	9%	21%	6	2
40	0	40	0%	0	1	-1	912	0	912	72	106	-34 -3.5	9% 9	23	63%	5	7	100%	10%	0%	5%	11	0
60	0	60	0%	0	6	-6	1690	0	1690	125	235	-110 -6.1	1% 1,8	11 28	52%	30	40	83%	28%	0%	10%	9	0
58	0	58	0%	1	1	0	1691	0	1691	175	230	-55 -3.1	5% 1,7	22 29	45%	64	3	100%	2%	0%	5%	8	2
39	0	39	0%	0	3	-3	958	0	958	107	158	-51 -5.0	5% 1,0	39 25	49%	45	25	100%	26%	0%	15%	6	0
49	0	49	0%	0	1	-1	1358	0	1358	132	187	-55 -3.8	9% 1,4	50 28	49%	9	8	100%	10%	0%	8%	6	0
35	0	35	0%	0	8	-8	968	0	968	50	253	-203 -17.3	4% 1,1	39 28	57%	64	141	0%	34%	14%	23%	1	0 GLT,GMT,GS
63	0	63	0%	0	0	0	1530	0	1530	59	152	-93 -5.7	3% 1,6	67 24	48%	0	0	0%	41%	0%	10%	10	2
56	0	56	0%	0	0	0	1158	0	1158	84	124	-40 -3.3	4% 1,2	14 21	61%	0	0	0%	0%	0%	11%	10	3
47	0	47	0%	0	1	-1	1552	0	1552	104	196	-92 -5.6	0% 1,6	74 33	47%	42	14	100%	26%	2%	6%	7	2 2nd VDG
54	0	54	0%	1	3	-2	1483	0	1483	209	259	-50 -3.2	6% 1,5	33 27	48%	12	22	67%	24%	2%	11%	5	0
51	0	51	0%	2	0	2	1749	0	1749	179	217	-38 -2.1	3% 1,8	00 34	39%	0	0	0%	8%	0%	4%	11	0
69	0	69	0%	0	3	-3	1855	0	1855	153	192	-39 -2.0	6% 2,0	14 27	46%	44	35	100%	19%	1%	6%	12	2
60	0	60	0%	0	1	-1		0	2283		225	-61 -2.6			28%	2	0	100%	22%	0%	20%	10	0
																							13
_	38 33 40 60 58 39 49 35 63 56 47 54 51	34 0 38 0 33 0 40 0 60 0 58 0 39 0 49 0 35 0 63 0 56 0 47 0 54 0 51 0 69 0 60 0	S 34 0 34 38 0 38 33 0 33 40 0 40 60 0 60 58 0 58 39 0 39 49 0 49 35 0 35 63 0 63 56 0 56 47 0 47 54 0 54 51 0 51 69 0 69 60 0 60	Suspension 34 0 34 0% 38 0 38 0% 33 0 33 0% 40 0 40 0% 60 0 60 0% 58 0 58 0% 39 0 39 0% 49 0 49 0% 63 0 63 0% 63 0 63 0% 47 0 47 0% 54 0 54 0% 51 0 51 0% 69 0 69 0% 60 0 60 0%	Suspension 34 0 34 0% 4 38 0 38 0% 0 33 0 33 0% 0 40 0 40 0% 0 60 0 60 0% 0 58 0 58 0% 1 39 0 39 0% 0 49 0 49 0% 0 35 0 35 0% 0 63 0 63 0% 0 47 0 47 0% 0 54 0 54 0% 1 51 0 51 0% 2 69 0 69 0% 0 60 0 60 0% 0	Suspension 34 0 34 0% 4 6 38 0 38 0% 0 4 33 0 33 0% 0 0 40 0 40 0% 0 1 60 0 60 0% 0 6 58 0 58 0% 1 1 39 0 39 0% 0 3 49 0 49 0% 0 1 35 0 35 0% 0 8 63 0 63 0% 0 0 56 0 56 0% 0 0 47 0 47 0% 0 1 54 0 54 0% 1 3 51 0 51 0% 2 0 69 0 69 0% 0 1 60 0 69 0% 0 1	Suspension Loss 34 0 34 0% 4 6 -2 38 0 38 0% 0 4 -4 33 0 33 0% 0 0 0 40 0 40 0% 0 1 -1 60 0 60 0% 0 6 -6 58 0 58 0% 1 1 0 39 0 39 0% 0 3 -3 49 0 49 0% 0 1 -1 35 0 35 0% 0 8 -8 63 0 63 0% 0 0 0 47 0 47 0% 0 1 -1 54 0 54 0% 1 3 -2 51 0 51 0% 2	Suspension Loss 34 0 34 0% 4 6 -2 1087 38 0 38 0% 0 4 -4 1107 33 0 33 0% 0 0 0 691 40 0 40 0% 0 1 -1 912 60 0 60 0% 0 6 -6 1690 58 0 58 0% 1 1 0 1691 39 0 39 0% 0 3 -3 958 49 0 49 0% 0 1 -1 1358 35 0 35 0% 0 8 -8 968 63 0 63 0% 0 0 1530 56 0 56 0% 0 0 0 1158 47 0 </td <td>Suspension Loss Clubs 34 0 34 0% 4 6 -2 1087 0 38 0 38 0% 0 4 -4 1107 0 33 0 33 0% 0 0 0 691 0 40 0 40 0% 0 1 -1 912 0 60 0 60 0% 0 6 -6 1690 0 58 0 58 0% 1 1 0 1691 0 39 0 39 0% 0 3 -3 958 0 49 0 49 0% 0 1 -1 1358 0 35 0 35 0% 0 8 -8 968 0 63 0 63 0% 0 0 0 1530 0</td> <td>Suspension Loss Clubs 34 0 34 0% 4 6 -2 1087 0 1087 38 0 38 0% 0 4 -4 1107 0 1107 33 0 33 0% 0 0 691 0 691 40 0 40 0% 0 1 -1 912 0 912 60 0 60 0% 0 6 -6 1690 0 1690 58 0 58 0% 1 1 0 1691 0 1690 58 0 58 0% 1 1 0 1691 0 1691 39 0 39 0% 0 3 -3 958 0 958 49 0 49 0% 0 1 -1 1358 0 968</td> <td>Suspension Loss Clubs 34 0 34 0% 4 6 -2 1087 0 1087 164 38 0 38 0% 0 4 -4 1107 0 1107 85 33 0 33 0% 0 0 691 0 691 86 40 0 40 0% 0 1 -1 912 0 912 72 60 0 60 0% 0 6 -6 1690 0 1690 125 58 0 58 0% 1 1 0 1691 0 1691 175 39 0 39 0% 0 3 -3 958 0 958 107 49 0 49 0% 0 1 -1 1358 0 1358 132 35 0 35</td> <td>Suspension Loss Clubs State 34 0 34 0% 4 6 -2 1087 0 1087 164 199 38 0 38 0% 0 4 -4 1107 0 1107 85 150 33 0 33 0% 0 0 691 0 691 86 84 40 0 40 0% 0 1 -1 912 0 912 72 106 60 0 60 0% 0 6 -6 1690 0 1691 175 235 58 0 58 0% 1 1 0 1691 0 1691 175 230 39 0 39 0% 0 3 -3 958 0 958 107 158 49 0 49 0% 0 1</td> <td>Suspension Loss Clubs Status Quo) Status 34 0 34 0% 4 6 -2 1087 0 1087 164 199 -35 -3.1 38 0 38 0% 0 4 -4 1107 0 1107 85 150 -65 -5.5 33 0 33 0% 0 0 691 0 691 86 84 2 0.2 40 0 40 0% 0 1 -1 912 0 912 72 106 -34 -3.5 60 0 60 0% 0 6 -6 1690 0 1690 125 235 -110 -6.1 58 0 58 0% 1 1 0 1691 0 1691 175 230 -55 -3.1 39 0 39 0% 0 3<td> Suspension</td><td> Suspension</td><td> Suspension</td><td> Suspension</td><td> Suspension</td><td> Suspension</td><td> Suspension Loss Clubs Status Quo S</td><td> Suspension Loss Clubs Status Quo) Status Quo) </td><td> State Stat</td><td> Steps Columb Step Step</td></td>	Suspension Loss Clubs 34 0 34 0% 4 6 -2 1087 0 38 0 38 0% 0 4 -4 1107 0 33 0 33 0% 0 0 0 691 0 40 0 40 0% 0 1 -1 912 0 60 0 60 0% 0 6 -6 1690 0 58 0 58 0% 1 1 0 1691 0 39 0 39 0% 0 3 -3 958 0 49 0 49 0% 0 1 -1 1358 0 35 0 35 0% 0 8 -8 968 0 63 0 63 0% 0 0 0 1530 0	Suspension Loss Clubs 34 0 34 0% 4 6 -2 1087 0 1087 38 0 38 0% 0 4 -4 1107 0 1107 33 0 33 0% 0 0 691 0 691 40 0 40 0% 0 1 -1 912 0 912 60 0 60 0% 0 6 -6 1690 0 1690 58 0 58 0% 1 1 0 1691 0 1690 58 0 58 0% 1 1 0 1691 0 1691 39 0 39 0% 0 3 -3 958 0 958 49 0 49 0% 0 1 -1 1358 0 968	Suspension Loss Clubs 34 0 34 0% 4 6 -2 1087 0 1087 164 38 0 38 0% 0 4 -4 1107 0 1107 85 33 0 33 0% 0 0 691 0 691 86 40 0 40 0% 0 1 -1 912 0 912 72 60 0 60 0% 0 6 -6 1690 0 1690 125 58 0 58 0% 1 1 0 1691 0 1691 175 39 0 39 0% 0 3 -3 958 0 958 107 49 0 49 0% 0 1 -1 1358 0 1358 132 35 0 35	Suspension Loss Clubs State 34 0 34 0% 4 6 -2 1087 0 1087 164 199 38 0 38 0% 0 4 -4 1107 0 1107 85 150 33 0 33 0% 0 0 691 0 691 86 84 40 0 40 0% 0 1 -1 912 0 912 72 106 60 0 60 0% 0 6 -6 1690 0 1691 175 235 58 0 58 0% 1 1 0 1691 0 1691 175 230 39 0 39 0% 0 3 -3 958 0 958 107 158 49 0 49 0% 0 1	Suspension Loss Clubs Status Quo) Status 34 0 34 0% 4 6 -2 1087 0 1087 164 199 -35 -3.1 38 0 38 0% 0 4 -4 1107 0 1107 85 150 -65 -5.5 33 0 33 0% 0 0 691 0 691 86 84 2 0.2 40 0 40 0% 0 1 -1 912 0 912 72 106 -34 -3.5 60 0 60 0% 0 6 -6 1690 0 1690 125 235 -110 -6.1 58 0 58 0% 1 1 0 1691 0 1691 175 230 -55 -3.1 39 0 39 0% 0 3 <td> Suspension</td> <td> Suspension</td> <td> Suspension</td> <td> Suspension</td> <td> Suspension</td> <td> Suspension</td> <td> Suspension Loss Clubs Status Quo S</td> <td> Suspension Loss Clubs Status Quo) Status Quo) </td> <td> State Stat</td> <td> Steps Columb Step Step</td>	Suspension	Suspension	Suspension	Suspension	Suspension	Suspension	Suspension Loss Clubs Status Quo S	Suspension Loss Clubs Status Quo) Status Quo)	State Stat	Steps Columb Step Step

Copyright 2021 LCI, Inc.

Printed On 5/5/2021 11:26:41PM MBR0085_DistrictHealthAssessment.rpt



District Health Assessment for Multiple District 2 through April 2021

WIERN	TIONAL				Clubs							Mem	bership)			Member	Strength		Cancella	tion	Re	ports	Finance	Le	eadership
Name	Status/ Number of Months in Status *	Active Clubs	Clubs in Status Quo		% Status Quo Clubs n Financia Suspension	Clubs	Cancelled Clubs	Net	Members In Active		Current Total Members Count	YTD Add	YTD (i Drop Ad	ncludes ctive and	YTD NetGrowth% (includes Active and Status Quo)	Months Ago	Average Member Count Per Club	% of Clubs with less than 20 members	Cancelle Club	d Lost Due to	% of Clubs Cancelled for Non-Financia I	% No MMR in 3 Months	% No Officer Report in 12 months	% of Clubs with balance 90+ days	Number of Zone Chairs Recorded	Number District of Officers Region Vacancies Chairs ** Recorded
3 E	T(24)	43	0	43	0%	0	4	-4	980	0	980	66	141	-75	-7.11%	1,071	23	51%	68	34	75%	40%	0%	9%	10	1 2nd VDG,GMT,GST
3 NW	T(20)	45	0	45	0%	0	0	0	1144	0	1144	45	108	-63	-5.22%	1,217	25	49%	0	0	0%	51%	0%	9%	0	0 GST
3 SW	T(7)	56	0	56	0%	0	2	-2	1169	0	1169	82	197	-115	-8.96%	1,313	21	59%	54	46	100%	39%	0%	4%	0	0 GST
		144	0	144	0%	0	6	-6	3293	0	3293	193	446	-253	-7.13%	3,601	23	53%	63	80	83%	43%	0%	7%	10	1



WIERNIA	TIONE			(Clubs							Mem	bership			Membe	r Strength	1	Cancella	tion	Re	ports	Finance	Le	eadership
Name	Status/ Number of Months in Status *	Active Clubs								Members	Current Total Members Count		YTD (inclue Drop Active	owth NetGrow des (include	s Months nd Ago	Member	Clubs with less	Cancelle Club	ed Lost Due to	% of Clubs Cancelled for Non-Financia I	% No MMR in 3 Months	% No Officer Report in 12 months	% of Clubs with balance 90+ days	Number of Zone Chairs Recorded	Number District of Officers Region Vacancies Chairs ** Recorded
4 C1	T(24)	42	0	42	0%	0	1	-1	968	0	968	83	96	-13 -1.33	6 1,014	23	48%	40	1	100%	24%	0%	5%	12	4 2nd VDG
4 C2		53	0	53	0%	1	0	1	1278	0	1278	87	97	-10 -0.78	ú 1,338	24	57%	0	0	0%	40%	2%	15%	11	5
4 C3	T(24)	41	0	41	0%	1	1	0	1018	0	1018	102	91	11 1.09	á 1,010	25	41%	41	15	100%	0%	0%	2%	6	0
4 C4		54	0	54	0%	4	3	1	1563	0	1563	292	267	25 1.63°	6 1,538	29	35%	6	42	33%	0%	0%	2%	11	6
4 C5		50	0	50	0%	0	1	-1	1282	0	1282	103	141	-38 -2.88	6 1,339	26	48%	67	0	100%	0%	0%	10%	8	4
4 C6	T(24)	44	0	44	0%	2	4	-2	1013	0	1013	124	169	-45 -4.25°	6 1,090	23	50%	38	44	75%	27%	0%	14%	9	5
4 A1		54	0	54	0%	2	1	1	1833	0	1833	193	188	5 0.27	1,865	34	30%	9	15	100%	24%	0%	15%	11	1
4 A2		61	0	61	0%	0	1	-1	1697	0	1697	124	180	-56 -3.19°	6 1,82 1	28	38%	72	9	100%	23%	0%	15%	10	4
4 A3	T(24)	32	0	32	0%	0	1	-1	1070	0	1070	46	87	-41 -3.69°	6 1,131	33	34%	62	8	100%	22%	3%	13%	4	4 2nd VDG,GM
4 L1	T(24)	31	0	31	0%	0	1	-1	550	0	550	46	74	-28 -4.84	601	18	61%	9	5	0%	39%	3%	19%	6	4 2nd VDG
4 L2		49	0	49	0%	3	4	-1	1275	0	1275	210	315 -	·105 -7.61°	6 1,408	26	49%	28	48	0%	35%	0%	14%	8	3
4 L3	T(14)	57	0	57	0%	0	5	-5	1150	0	1150	101	186	-85 -6.88	6 1,339	20	56%	27	58	20%	47%	4%	19%	9	3
4 L4	T(24)	32	0	32	0%	0	1	-1	1116	0	1116	104	192	-88 -7.31	1,257	35	44%	7	10	0%	22%	0%	0%	8	0
4 L5	T(24)	40	0	40	0%	1	2	-1	868	0	868	116	127	-11 -1.25	6 904	22	55%	43	27	0%	30%	0%	18%	6	2
4 L6	T(7)	54	0	54	0%	2	4	-2	1210	0	1210	212	187	25 2.11	6 1,316	22	54%	8	66	25%	24%	0%	4%	12	5
		694	0	694	0%	16	30	-14	17891	0	17891	1943	2397 -	-454 -2.47°	6 18,971	26	46%	28	348	40%	24%	1%	11%	131	50



District Health Assessment for Multiple District 4 through April 2021

WIERHATIONAL TO					Clubs							Mem	bership				Member	Strength		Cancella	tion	Rep	orts	Finance	Le	eadership
State District Numl Name of Mor in State	ber Clu	bs i Sta		Clubs		Clubs	Cancelled Clubs	Net	Current Members In Active Clubs	Members	Current Total Members Count		Ne YTD (ii Drop Ac	ncludes tive and	YTD NetGrowth% (includes Active and Status Quo)	Months Ago	Average Member Count Per Club	% of Clubs with less than 20 members	Cancelle Club	d Lost Due to	% of Clubs Cancelled for Non-Financia I	% No MMR in 3 Months	% No Officer Report in 12 months	% of Clubs with balance 90+ days	Number of Zone Chairs Recorded	Number District of Officers Region Vacancies Chairs ** Recorded
5M 1		52	0	52	0%	2	1	1	1729	0	1729	106	105	1	0.06%	1,752	33	19%	47	11	100%	38%	0%	0%	6	0
5M 2		66	0	66	0%	1	0	1	2234	. 0	2234	106	173	-67	-2.91%	2,342	34	23%	0	0	0%	23%	0%	2%	8	0
5M 3 T(24)	36	0	36	0%	0	2	-2	1041	0	1041	23	95	-72	-6.47%	1,132	29	33%	41	27	100%	33%	0%	8%	7	0 2nd VDG
5M 4		54	0	54	0%	1	0	1	1485	5 0	1485	91	94	-3	-0.20%	1,521	28	28%	0	0	0%	48%	7%	4%	6	1 GST
5M 5		41	0	41	0%	2	1	1	1356	0	1356	129	109	20	1.50%	1,361	33	34%	2	0	100%	27%	0%	10%	7	0
5M 6		36	0	36	0%	1	0	1	1253	0	1253	87	132	-45	-3.47%	1,332	35	33%	0	0	0%	19%	0%	3%	5	0
5M 7		52	0	52	0%	1	1	0	1750	0	1750	84	143	-59	-3.26%	1,884	34	19%	48	9	100%	31%	0%	0%	6	0 GLT,GMT,GST
5M 8		73	0	73	0%	0	5	-5	2784	. 0	2784	137	315	-178	-6.01%	2,995	38	11%	18	71	100%	14%	0%	3%	7	0 2nd VDG
5M 9		64	0	64	0%	2	1	1	2041	0	2041	191	176	15	0.74%	2,121	32	27%	21	22	100%	13%	0%	3%	8	0
5M 10 T(16)	28	0	28	0%	0	0	0	808	0	808	49	62	-13	-1.58%	845	29	39%	0	0	0%	43%	0%	14%	8	3
5M 11		46	0	46	0%	1	0	1	1327	0	1327	66	84	-18	-1.34%	1,356	29	22%	0	0	0%	22%	2%	0%	10	0
	5	48	0	548	0%	11	11	0	17808	3 0	17808	1069	1488	-419	-2.30%	18,641	32	24%	26	140	100%	27%	1%	3%	78	4



District Health Assessment for Multiple District 5 through April 2021

CATE	WATIONAL				Clubs							Memb	ership				Member	Strength	Cancell	ation	Re	ports	Finance	Le	eadership
	Status/ ct Number e of Months in Status *	Active Clubs	Clubs in Status Quo	Clubs	% Status Quo Clubs n Financia uspension	Clubs I		Net	Current Members In Active Clubs	Members	Current Total Members Count		Net YTD (in Drop Act	cludes ive and	YTD letGrowth% (includes Active and Status Quo)	Months Ago		% of Clubs with less than 20 members	Average Members Cancelled Lost Club Due to Age Cancelled Clubs	% of Clubs Cancelled for I Non-Financia I	% No MMR in 3 Months	% No Officer Report in 12 months	% of Clubs with balance 90+ days	Number of Zone Chairs Recorded	Number District of Officers Region Vacancies Chairs ** Recorded
5 NE	T(24)	52	0	52	0%	1	1	0	1179	0	1179	95	103	-8	-0.67%	1,212	23	46%	48 23	100%	40%	0%	8%	7	0
5 NW	T(24)	42	0	42	0%	0	1	-1	1115	0	1115	99	97	2	0.18%	1,117	27	43%	39 14	100%	31%	0%	5%	6	2
5 SE	T(24)	41	0	41	0%	1	3	-2	1074	0	1074	54	107	-53	-4.70%	1,157	26	37%	45 27	33%	37%	7%	12%	7	0 GLT
5 SW	T(24)	31	0	31	0%	0	2	-2	686	0	686	28	69	-41	-5.64%	741	22	48%	65 10	0%	32%	0%	6%	8	1
		166	0	166	0%	2	7	-5	4054	. 0	4054	276	376	-100	-2.41%	4,227	24	43%	50 74	43%	36%	2%	8%	28	3



District Health Assessment for Multiple District 6 through April 2021

MITER	VATIONAL				Clubs							Meml	pership				Member	Strength		Cancella	tion	Rej	ports	Finance	L(adership	
	Status/ ct Number e of Months in Status *	Active Clubs	Clubs in Status Quo		% Status Quo Clubs n Financia Suspensior	Clubs	Cancelled Clubs	Net	Members In Active Clubs		Current Total Members Count	YTD Add	Net(YTD (inc Drop Acti	cludes ive and	YTD NetGrowth% (includes Active and Status Quo)	Months Ago	Average Member Count Per Club	% of Clubs with less than 20 members	Cancelle Club	d Lost Due to	% of Clubs Cancelled for Non-Financia I	% No MMR in 3 Months	% No Officer Report in 12 months	% of Clubs with balance 90+ days	Number of Zone Chairs Recorded	Number of Region V Chairs Recorded	Officers
6 NE	T(24)	41	0	41	0%	0	2	-2	882	. 0	882	53	86	-33	-3.61%	914	22	54%	53	3	100%	51%	22%	15%	2	2	
6 C	T(24)	28	0	28	0%	0	0	0	564	• о	564	30	42	-12	-2.08%	595	20	71%	0	0	0%	39%	4%	4%	4	0 GST	-
6 SE	T(24)	24	0	24	0%	0	0	0	562	. 0	562	18	44	-26	-4.42%	597	23	46%	0	0	0%	33%	4%	8%	4		VDG,2nd
6 W	T(24)	28	0	28	0%	0	0	0	725	. 0	725	49	97	-48	-6.21%	795	26	50%	0	0	0%	0%	0%	0%	6	,GST	G,GLT,GMT T
		121	0	121	0%	0	2	-2	2733	3 0	2733	150	269	-119	-4.17%	2,901	23	55%	53	3	100%	33%	9%	7%	16	6	



District Health Assessment for Multiple District 7 through April 2021

The state of the s	FRIATIONAL				Clubs							Meml	bership				Member	Strength	Cance	llation	Re	ports	Finance	Le	eadership
	Status/ ict Number ne of Months in Status *	Active Clubs	Clubs in Status Quo		% Status Quo Clubs n Financia uspensior	Clubs	Cancelled Clubs	Net	Current Members In Active Clubs	Members	Current Total Members Count	YTD Add	Net YTD (in Drop Act	cludes tive and	YTD NetGrowth% (includes Active and Status Quo)	Months Ago	Member	% of Clubs with less than 20 members	Average Membe Cancelled Lost Club Due t Age Cancell Clubs	Cancelled o for ed Non-Financia	% No MMR in 3 Months	% No Officer Report in 12 months	% of Clubs with balance 90+ days	Number of Zone Chairs Recorded	Number District of Officers Region Vacancies Chairs ** Recorded
7 L	T(24)	27	0	27	0%	0	0	0	688	0	688	27	85	-58	-7.77%	778	25	44%	0	0 0%	37%	0%	15%	5	0
71	T(24)	31	0	31	0%	0	0	0	644	0	644	34	101	-67	-9.42%	732	21	58%	0	0 0%	32%	0%	0%	7	0
70	T(24)	26	0	26	0%	0	0	0	572	0	572	29	58	-29	-4.83%	610	22	65%	0	0 0%	46%	0%	12%	5	0
7 N	T(24)	28	0	28	0%	0	0	0	530	0	530	35	90	-55	-9.40%	603	19	57%	0	0 0%	39%	0%	11%	7	0
		112	0	112	0%	0	0	0	2434	. 0	2434	125	334	-209	-7.91%	2,723	22	56%	0	0 0%	38%	0%	9%	24	0



District Health Assessment for Multiple District 8 through April 2021

Ì	WIERHATIONAL .				Clubs							Meml	bership				Member	Strength		Cancella	tion	Rej	oorts	Finance	Le	aders	hip
	Status/ strict Number ame of Months in Status *	Active Clubs	Clubs in Status Quo		% Status Quo Clubs n Financia uspensio	Clubs	Cancelled Clubs	Net	Current Members In Active Clubs	Members	Current Total Members Count		YTD (in	ncludes tive and	YTD NetGrowth% (includes Active and Status Quo)	Months Ago	Member	% of Clubs with less than 20 members		ed Lost Due to	% of Clubs Cancelled for Non-Financia I	% No MMR in 3 Months	% No Officer Report in 12 months	% of Clubs with balance 90+ days	Number of Zone Chairs Recorded	Num of Regi Chai Recor	Officers on Vacancies rs **
8 1	- T(24)	21	0	21	0%	0	0	0	681	0	681	29	75	-46	-6.33%	748	32	33%	0	0	0%	29%	0%	0%	5	1	2nd VDG,GST
8 1	T(24)	23	0	23	0%	0	3	-3	481	0	481	21	129	-108	-18.34%	591	21	61%	77	75	33%	48%	17%	4%	0	0	2nd VDG,GLT,GMT ,GST
8 (T(24)	22	0	22	0%	0	3	-3	560	0	560	45	112	-67	-10.69%	636	25	41%	65	37	0%	68%	18%	5%	1	0	GLT,GMT,GST
8 1	N T(24)	36	0	36	0%	0	0	0	869	0	869	38	95	-57	-6.16%	931	24	50%	0	0	0%	33%	0%	6%	8	2	GST
8 9	T(24)	36	0	36	0%	1	0	1	953	0	953	72	56	16	1.71%	965	26	36%	0	0	0%	53%	0%	8%	4	0	
		138	0	138	0%	1	6	-5	3544	0	3544	205	467	-262	-6.88%	3,871	26	44%	71	112	17%	46%	6%	5%	18	3	



District Health Assessment for Multiple District 9 through April 2021

THIERIN	ATIONAL				Clubs							Mem	bership				Member	Strength		Cancella	tion	Rep	oorts	Finance	Le	aders	hip
	Status/ t Number of Months in Status *	Active Clubs	Clubs in Status Quo		% Status Quo Clubs in Financia Suspension	Clubs	Cancelled Clubs		Members Me In Active In Clubs		Current Total Members Count	YTD Add	Ne YTD (ir Drop Ac	ncludes tive and	YTD NetGrowth% (includes Active and Status Quo)	Months Ago	Average Member Count Per Club	% of Clubs with less than 20 members	Cancelle Club	Due to	% of Clubs Cancelled for Non-Financia I	% No MMR in 3 Months	% No Officer Report in 12 months	% of Clubs with balance 90+ days	Number of Zone Chairs Recorded	Numb of Regio Chai Recore	Officers on Vacancies rs **
9 EC		44	0	44	0%	0	0	0	1258	0	1258	43	108	-65	-4.91%	1,364	29	32%	0	0	0%	20%	0%	5%	6	3	
9 MC	T(24)	42	0	42	2 0%	0	1	-1	925	0	925	36	63	-27	-2.84%	982	22	50%	58	1	0%	36%	5%	5%	0		DG,1st VDG,GLT,GMT ,GST
9 NC	T(24)	39	0	39	0%	0	0	0	889	0	889	20	72	-52	-5.53%	955	23	54%	0	0	0%	38%	18%	10%	0		2nd VDG,GMT,GST
9 NE		45	0	45	0%	0	1	-1	1281	0	1281	67	123	-56	-4.19%	1,357	28	49%	3	12	100%	27%	0%	9%	9	3	
9 NW	T(24)	35	0	35	5 0%	0	1	-1	714	0	714	27	62	-35	-4.67%	780	20	51%	65	0	100%	46%	0%	9%	0		1st VDG,2nd VDG,GST
9 SE	T(24)	47	0	47	0%	0	1	-1	954	0	954	42	111	-69	-6.74%	1,037	20	57%	67	15	100%	23%	0%	4%	6	0	
9 SW		51	0	51	0%	0	0	0	1302	0	1302	84	84	0	0.00%	1,341	26	53%	0	0	0%	27%	0%	2%	6		1st VDG,2nd VDG
		303	0	303	3 0%	0	4	-4	7323	0	7323	319	623	-304	-3.99%	7,816	24	50%	48	28	75%	30%	3%	6%	27	6	



District Health Assessment for Multiple District 11 through April 2021

TAVERNATI	IONAL		Clubs									Meml	pership				Member	Strength	1	Cancella	tion	Re	ports	Finance	Le	eadership
Name (Status/ Number of Months in Status *	Active Clubs	Clubs in Status Quo	Clubs		Clubs	Clubs	Net	Current Members In Active Clubs	Members	Current Total Members Count		Ne YTD (ir Drop Ac	cludes tive and	YTD NetGrowth% (includes Active and Status Quo)	Months Ago		% of Clubs with less than 20 members	Cancelle Club	ed Lost Due to	% of Clubs Cancelled for Non-Financia I	% No MMR in 3 Months	% No Officer Report in 12 months	% of Clubs with balance 90+ days	Number of Zone Chairs Recorded	Number District of Officers Region Vacancies Chairs ** Recorded
11 A1	T(24)	35	0	35	0%	0	0	0	742	0	742	69	54	15	2.06%	769	21	57%	0	0	0%	37%	3%	20%	6	3
11 A2		38	0	38	0%	0	0	0	1348	0	1348	114	67	47	3.61%	1,319	35	29%	0	0	0%	21%	3%	3%	7	0
11 B1	T(24)	44	0	44	0%	0	0	0	1017	0	1017	64	130	-66	-6.09%	1,063	23	48%	0	0	0%	36%	0%	14%	9	3 2nd VDG
11 B2	T(24)	35	0	35	0%	0	0	0	869	0	869	30	88	-58	-6.26%	943	25	40%	0	0	0%	20%	0%	0%	4	0 2nd VDG
11 C1	T(24)	29	0	29	0%	0	0	0	698	0	698	24	60	-36	-4.90%	761	24	55%	0	0	0%	3%	0%	0%	5	0
11 C2	T(24)	37	0	37	0%	3	0	3	863	0	863	91	61	30	3.60%	855	23	54%	0	0	0%	22%	0%	0%	5	0
11 D1	T(24)	39	0	39	0%	0	0	0	1118	0	1118	72	96	-24	-2.10%	1,161	29	44%	0	0	0%	31%	3%	8%	6	7
11 D2		48	0	48	0%	3	0	3	1329	0	1329	149	92	57	4.48%	1,281	28	38%	0	0	0%	23%	0%	6%	4	2
11 E1	T(24)	38	0	38	0%	0	3	-3	920	0	920	52	137	-85	-8.46%	1,024	24	42%	62	60	33%	24%	18%	18%	5	0 2nd VDG
11 E2	T(24)	28	0	28	0%	0	2	-2	717	0	717	51	67	-16	-2.18%	782	26	54%	44	0	100%	21%	0%	0%	4	0
		371	0	371	0%	6	5	1	9621	0	9621	716	852	-136	-1.39%	9,958	26	45%	55	60	60%	25%	3%	7%	55	15



District Health Assessment for Multiple District 12 through April 2021

(MIERNATIONAL	Clubs										Memb	pership				Member	Strength	Ca	ancellat	ion	Rep	orts	Finance	Le	adership	
	Status/ istrict Number lame of Months in Status *	Clubs in Clubs Quo Clubs Status Clubs Quo in Financial Suspension				Clubs	Cancelled Clubs	Net	Members In Active Clubs	Members	Current Total Members Count		Net YTD (inc Drop Act	cludes ive and	YTD NetGrowth% (includes Active and Status Quo)	Months Ago		% of Clubs with less than 20 members	Cancelled Club I Age Ca	Lost Due to	% of Clubs Cancelled for Ion-Financia	% No MMR in 3 Months	% No Officer Report in 12 months	% of Clubs with balance 90+ days	Number of Zone Chairs Recorded	Number Dis of Offi Region Vaca Chairs ' Recorded	cers
12	2 L T(24)	35	0	35	0%	0	1	-1	690	0	690	56	104	-48	-6.50%	749	20	57%	72	11	0%	34%	3%	3%	8	0	
12	T(24)	36	0	36	0%	0	1	-1	866	0	866	58	107	-49	-5.36%	938	24	50%	65	9	0%	36%	0%	3%	0	0	
12	2 O T(24)	37	0	37	0%	1	1	0	820	0	820	111	80	31	3.93%	856	22	68%	11	6	100%	38%	0%	11%	17	6	
12	2 N T(24)	41	0	41	0%	0	0	0	864	0	864	69	92	-23	-2.59%	942	21	54%	0	0	0%	27%	0%	0%	7	0	
12	2 S T(24)	46	0	46	0%	0	2	-2	1020	0	1020	50	84	-34	-3.23%	1,073	22	54%	45	9	0%	39%	20%	11%	8	4	
		195	0	195	0%	1	5	-4	4260	0	4260	344	467	-123	-2.81%	4,558	22	56%	48	35	20%	35%	5%	6%	40	10	



District Health Assessment for Multiple District 13 through April 2021

	WIERNATIONAL				Clubs							Mem	bership				Member	Strength		Cancella	tion	Re	ports	Finance	Le	eadership
	Status/ vistrict Number Name of Months in Status *	Active Clubs	Clubs in Status Quo		% Status Quo Clubs in Financia Suspension	Clubs	Cancelled Clubs	Net	Current Members In Active Clubs	Members	Current Total Members Count		Net YTD (in Drop Act	cludes ive and	YTD NetGrowth% (includes Active and Status Quo)	Months Ago		% of Clubs with less than 20 members	Average Cancelle Club Age	d Lost Due to	% of Clubs Cancelled for Non-Financia I	% No MMR in 3 Months	% No Officer Report in 12 months	% of Clubs with balance 90+ days	Number of Zone Chairs Recorded	Number District of Officers Region Vacancies Chairs ** Recorded
1	3 OH1	53	0	53	3 0%	0	3	-3	1477	0	1477	33	119	-86	-5.50%	1,586	28	38%	81	25	100%	25%	0%	2%	7	0
1	3 OH2	57	0	57	0%	2	0	2	1751	0	1751	140	141	-1	-0.06%	1,791	31	32%	0	0	0%	9%	0%	5%	8	4
1	3 OH3	53	0	53	8 0%	0	2	-2	1377	0	1377	63	125	-62	-4.31%	1,463	26	47%	29	20	100%	32%	0%	6%	8	2 GMT,GST
1	3 OH4	54	0	54	l 0%	0	2	-2	1404	. 0	1404	66	143	-77	-5.20%	1,506	26	37%	33	29	100%	0%	0%	6%	10	1 2nd VDG
1	3 OH5	50	0	50	0%	0	2	-2	1362	. 0	1362	88	105	-17	-1.23%	1,431	27	30%	39	27	50%	36%	2%	6%	7	0 2nd VDG
1	3 OH6	57	0	57	7 0%	1	3	-2	1618	0	1618	91	157	-66	-3.92%	1,715	28	33%	57	35	100%	18%	0%	0%	9	2
1	3 OH7	51	0	51	0%	0	2	-2	1280	0	1280	42	154	-112	-8.05%	1,400	25	53%	80	65	0%	31%	0%	2%	8	2
_		375	0	375	5 0%	3	14	-11	10269	9 0	10269	523	944	-421	-3.94%	10,892	27	38%	55	201	79%	21%	0%	4%	57	11



WIER III	TIONAL			ı	Clubs							Meml	bership			Membei	r Strength	1	Cancella	tion	Re	ports	Finance	Le	adership
	Status/ Number of Months in Status *	Clubs	Clubs in Status Quo	Clubs		Clubs		Net		Members	Current Total Members Count		YTD (include Drop Active a	es (includ	th% Count 1: es Months nd Ago	2 Member	Clubs with less	Cancelle Club	ed Lost Due to	% of Clubs Cancelled for Non-Financia I	% No MMR in 3 Months	% No Officer Report in 12 months	% of Clubs with balance 90+ days	Number of Zone Chairs Recorded	Number District of Officers Region Vacancies Chairs ** Recorded
14 A		64	0	64	0%	4	1	3	1483	0	1483	188	173	15 1.02	% 1,495	23	52%	72	19	0%	45%	6%	17%	9	0 GST
14 B	T(24)	32	0	32	0%	0	1	-1	718	0	718	27	70 -	43 -5.65	% 780	22	47%	81	16	0%	25%	0%	0%	5	0 2nd VDG
14 C	T(23)	43	0	43	0%	0	2	-2	1130	0	1130	41	115 -	74 -6.15	% 1,227	26	42%	67	42	0%	28%	5%	7%	8	0
14 D		44	0	44	0%	0	2	-2	1305	0	1305	61	78 -	17 -1.29	% 1, 3 43	30	32%	40	18	100%	16%	0%	2%	8	0
14 E	T(24)	34	0	34	0%	0	0	0	800	0	800	46	43	3 0.38	% 818	24	47%	0	0	0%	29%	0%	3%	4	0
14 F	T(24)	41	0	41	0%	0	1	-1	1092	0	1092	42	60 -	18 -1.62	% 1,126	27	34%	72	7	100%	46%	0%	2%	6	4 2nd VDG
14 G		58	0	58	0%	2	1	1	1634	0	1634	134	108	26 1.62	% 1,636	28	36%	72	10	100%	0%	0%	5%	9	0
14 H	T(24)	28	0	28	0%	0	1	-1	766	0	766	18	56 -	38 -4.73	% 800	27	39%	77	20	0%	46%	0%	21%	0	0
14 J	T(24)	26	0	26	0%	0	2	-2	717	0	717	26	106 -	80 -10.04	% 804	28	42%	71	49	50%	62%	0%	0%	8	0 2nd VDG
14 K	T(24)	31	0	31	0%	0	2	-2	759	0	759	19	60 -	41 -5.13	% 8 0 9	24	52%	7	19	100%	13%	3%	6%	7	0
14 L	T(24)	39	0	39	0%	1	0	1	963	0	963	78	93 -	15 -1.53	% 1,000	25	46%	0	0	0%	46%	0%	5%	6	0 2nd VDG
14 M	T(24)	43	0	43	0%	1	2	-1	1041	0	1041	84	105 -	21 -1.98	% 1,077	24	40%	42	17	50%	26%	2%	5%	5	3
14 N	T(24)	37	0	37	0%	0	0	0	943	0	943	63	47	16 1.73	% 949	25	43%	0	0	0%	24%	0%	8%	8	0 2nd VDG
14 P	T(24)	39	0	39	0%	0	0	0	1014	0	1014	37	60 -	23 -2.22	% 1,089	26	31%	0	0	0%	31%	0%	3%	8	1
14 T	T(3)	42	0	42	0%	0	2	-2	1248	0	1248	46	120 -	74 -5.60	% 1,345	30	12%	64	24	0%	21%	0%	5%	5	0
14 U	T(24)	31	0	31	0%	0	0	0	916	0	916	35	94 -	59 -6.05	% 989	30	29%	0	0	0%	32%	0%	16%	6	3
		I							I							I		1			I			I	



District Health Assessment for Multiple District 14 through April 2021

1	TERNATIONAL				Clubs							Meml	bership				Member	Strength		Cancella	tion	Rep	orts	Finance	Le	eadership	o
	Status/ rict Number ne of Months in Status *	Active Clubs	Clubs in Status Quo		% Status Quo Clubs in Financial Suspensior	Clubs I		Net	Current Members I In Active I Clubs	/lembers	Total	YTD Add	YTD (in	ncludes ctive and	YTD NetGrowth% (includes Active and Status Quo)	Count 12 Months Ago	Count	% of Clubs with less than 20 members	Cancelle Club	d Lost Due to	% of Clubs Cancelled for Non-Financia I	% No MMR in 3 Months	% No Officer Report in 12 months	% of Clubs with balance 90+ days	Number of Zone Chairs Recorded	Number of Region Chairs Recorded	Officers Vacancies **
14 W	T(24)	31	0	31	0%	0	0	0	636	0	636	37	37	0	0.00%	654	21	52%	0	0	0%	42%	0%	19%	12	0 GS	ST
		663	0	663	0%	8	17	-9	17165	0	17165	982	1425	-443	-2.52%	17,941	26	40%	56	241	47%	30%	1%	7%	114	11	



District Health Assessment for Multiple District 16 through April 2021

7	INTERNATIONAL PROPERTY.				Clubs							Memb	bership				Member	Strength		Cancella	tion	Re	ports	Finance	Le	adership
	Status/ strict Number ame of Months in Status *	Active Clubs	Clubs in Status Quo		% Status Quo Clubs in Financia Suspensior	Clubs	Cancelled Clubs	Net	Current Members M In Active II Clubs		Current Total Members Count	YTD Add	Ne YTD (ir Drop Ac	ncludes tive and	YTD NetGrowth% (includes Active and Status Quo)	Months Ago	Member	% of Clubs with less than 20 members	Averag Cancelle Club Age	ed Lost Due to	% of Clubs Cancelled for Non-Financia I	% No MMR in 3 Months	% No Officer Report in 12 months	% of Clubs with balance 90+ days	Number of Zone Chairs Recorded	Number District of Officers Region Vacancies Chairs ** Recorded
16	N	57	0	57	0%	0	3	-3	1271	0	1271	49	114	-65	-4.87%	1,363	22	54%	14	34	100%	49%	0%	9%	8	1
16	J	58	0	58	0%	1	2	-1	1459	0	1459	137	108	29	2.03%	1,505	25	45%	31	3	100%	9%	0%	5%	12	0
16	L	56	0	56	0%	1	4	-3	1424	0	1424	123	109	14	0.99%	1,506	25	48%	53	9	100%	27%	2%	9%	7	0
		171	0	171	0%	2	9	-7	4154	0	4154	309	331	-22	-0.53%	4,374	24	49%	35	46	100%	28%	1%	8%	27	1



District Health Assessment for Multiple District 17 through April 2021

•	WIERWATION A.				Clubs							Memb	pership				Member	Strength		Cancella	tion	Re	ports	Finance	Le	adership
	Status/ strict Number ame of Months in Status *	Active Clubs	Clubs in Status Quo		% Status Quo Clubs n Financial Suspensior	Clubs	Cancelled Clubs	Net	Current (Members N In Active II Clubs		Current Total Members Count		Net YTD (in Drop Act	cludes tive and	YTD letGrowth% (includes Active and Status Quo)	Months Ago		% of Clubs with less than 20 members	Average Cancelle Club Age	ed Lost Due to	% of Clubs Cancelled for Non-Financia I	% No MMR in 3 Months	% No Officer Report in 12 months	% of Clubs with balance 90+ days	Number of Zone Chairs Recorded	Number District of Officers Region Vacancies Chairs ** Recorded
17	к	72	0	72	0%	0	0	0	1320	0	1320	72	97	-25	-1.86%	1,357	18	60%	0	0	0%	6%	0%	7%	12	4
17	A	74	0	74	0%	0	1	-1	1516	0	1516	88	130	-42	-2.70%	1,651	20	59%	27	8	100%	26%	0%	3%	10	4
17	N	72	0	72	0%	0	0	0	1441	0	1441	100	104	-4	-0.28%	1,474	20	61%	0	0	0%	39%	0%	7%	13	0
_		218	0	218	0%	0	1	-1	4277	0	4277	260	331	-71	-1.63%	4,482	20	60%	27	8	100%	23%	0%	6%	35	8
		I							ı								l		1			I				



District Health Assessment for Multiple District 18 through April 2021

To the second	RNATIONAL			(Clubs							Meml	bership				Member	Strength	Cancella	ation	Re	ports	Finance	Le	eadership
	Status/ ct Number e of Months in Status *	Active Clubs	Clubs in Status Quo	Clubs	% Status Quo Clubs I Financia uspensior	Clubs		Net	Current Members In Active Clubs	Members	Current Total Members Count		NetG YTD (incl Drop Activ	udes e and	YTD NetGrowth% (includes Active and Status Quo)	Months Ago		% of Clubs with less than 20 members	Average Members Cancelled Lost Club Due to Age Cancelled Clubs	% of Clubs Cancelled for I Non-Financia I	% No MMR in 3 Months	% No Officer Report in 12 months	% of Clubs with balance 90+ days	Number of Zone Chairs Recorded	Number District of Officers Region Vacancies Chairs ** Recorded
18 L	T(24)	43	0	43	0%	0	2	-2	1167	0	1167	62	120	-58	-4.73%	1,198	27	37%	67 32	0%	42%	14%	16%	7	1
18 I	T(24)	54	0	54	0%	2	1	1	1098	0	1098	166	162	4	0.37%	1,143	20	56%	50 6	0%	30%	0%	11%	10	0
18 O	T(24)	47	0	47	0%	2	3	-1	995	0	995	89	113	-24	-2.36%	1,030	21	55%	86 31	33%	45%	19%	17%	8	0
18 N	T(24)	56	0	56	0%	0	2	-2	1175	0	1175	121	129	-8	-0.68%	1,210	21	63%	60 9	100%	20%	0%	4%	19	0
		200	0	200	0%	4	8	-4	4435	5 0	4435	438	524	-86	-1.90%	4,581	22	54%	70 78	38%	33%	8%	12%	44	1



District Health Assessment for Multiple District 20 through April 2021

WIERNATIONIS.	_				Clubs							Mem	bership	١			Member	Strength		Cancella	tion	Rej	oorts	Finance	L	eadership
Sta District Nur Name of Mi in St	mber lonths	Active Clubs	Clubs in Status Quo			Clubs		Net	Current Members In Active Clubs	Members	Current Total Members Count		Ne YTD (ii Drop Ac	ncludes ctive and	YTD NetGrowth% (includes Active and Status Quo)	Member Count 12 Months Ago	Average Member Count Per Club	% of Clubs with less than 20 members	Cancelle Club	d Lost Due to	% of Clubs Cancelled for Non-Financia I	% No MMR in 3 Months	% No Officer Report in 12 months	% of Clubs with balance 90+ days	Number of Zone Chairs Recorded	Number District of Officers Region Vacancies Chairs ** Recorded
20 N		47	0	47	0%	1	1	0	1256	0	1256	97	111	-14	-1.10%	1,273	27	32%	6	0	100%	26%	0%	2%	10	0
20 E1		40	0	40	0%	1	0	1	1307	0	1307	88	81	7	0.54%	1,312	33	28%	0	0	0%	20%	0%	0%	10	5
20 E2	T(24)	35	0	35	0%	1	1	0	894	0	894	66	60	6	0.68%	902	26	40%	32	7	100%	17%	0%	0%	7	4
20 W		51	0	51	0%	0	1	-1	1356	0	1356	46	139	-93	-6.42%	1,500	27	31%	59	22	100%	6%	2%	8%	8	3
20 Y	T(13)	50	0	50	0%	0	1	-1	1191	0	1191	47	54	-7	-0.58%	1,245	24	48%	66	0	100%	28%	0%	2%	7	0
20 O		50	0	50	0%	0	2	-2	1332	0	1332	60	122	-62	-4.45%	1,425	27	36%	58	13	50%	12%	2%	8%	5	4
20 R1	T(24)	30	0	30	0%	0	2	-2	768	0	768	36	73	-37	-4.60%	814	26	40%	5	13	0%	37%	3%	10%	3	0 2nd VDG
20 R2	T(24)	41	0	41	0%	0	1	-1	994	0	994	76	106	-30	-2.93%	1,029	24	59%	36	25	100%	46%	5%	15%	9	4
20 K1		75	0	75	0%	1	2	-1	1951	0	1951	225	202	23	1.19%	1,998	26	33%	17	30	0%	33%	4%	9%	16	8
20 K2	T(24)	34	0	34	0%	0	1	-1	1099	0	1099	55	103	-48	-4.18%	1,175	32	29%	73	13	0%	38%	6%	6%	7	0
20 S		45	0	45	0%	1	1	0	1267	0	1267	59	116	-57	-4.31%	1,337	28	42%	22	12	100%	33%	0%	11%	5	0
		498	0	498	0%	5	13	-8	13415	0	13415	855	1167	-312	-2.27%	14,010	27	38%	35	135	54%	27%	2%	7%	87	28



District Health Assessment for Multiple District 21 through April 2021

The same	RNATIONAL				Clubs							Mem	bership				Member	Strength		Cancella	tion	Rep	ports	Finance	Le	eadership	
	Status/ ct Number e of Months in Status *	Active Clubs	Clubs in Status Quo		% Status Quo Clubs in Financia Suspensior	Clubs	Cancelle Clubs	Net	Current Members In Active Clubs	Members	Current Total Members Count	YTD Add	Net YTD (in Drop Act	cludes tive and	YTD NetGrowth% (includes Active and Status Quo)	Months Ago	Member	% of Clubs with less than 20 members	Cancelle Club	d Lost Due to	% of Clubs Cancelled for Non-Financia I	% No MMR in 3 Months	% No Officer Report in 12 months	% of Clubs with balance 90+ days	Number of Zone Chairs Recorded		District Officers acancies **
21 N		59	0	59	0%	4	2	2	1545	0	1545	270	245	25	1.64%	1,460	26	49%	19	38	100%	0%	0%	2%	12	5	
21 S	T(10)	51	0	51	0%	1	0	1	1190	0	1190	214	213	1	0.08%	1,315	23	47%	0	0	0%	0%	0%	8%	9	4	
		110	0	110	0%	5	2	3	2735	0	2735	484	458	26	0.96%	2,775	25	48%	19	38	100%	0%	0%	5%	21	9	



District Health Assessment for Multiple District 22 through April 2021

•	AVIERNATIONAL P				Clubs							Meml	bership				Member	Strength	1	Cancella	tion	Rej	oorts	Finance	Le	eaders	ship
	Status/ strict Number ame of Months in Status *	Active Clubs	Clubs in Status Quo		% Status Quo Clubs n Financia uspensior	Clubs	Cancelled Clubs	Net	Members In Active Clubs		Current Total Members Count	YTD Add	Net YTD (inc Drop Act	cludes ive and	YTD NetGrowth% (includes Active and Status Quo)	Months Ago		% of Clubs with less than 20 members	Cancelle Club Age	e Members ed Lost Due to Cancelled Clubs	% of Clubs Cancelled for Non-Financia I	% No MMR in 3 Months	% No Officer Report in 12 months	% of Clubs with balance 90+ days	Number of Zone Chairs Recorded	Num o Reg Cha Reco	Officers on Vacancies irs **
22	A T(24)	26	0	26	0%	0	0	0	632	0	632	30	52	-22	-3.36%	671	24	50%	0	0	0%	19%	0%	8%	4	0	2nd VDG
22	B T(3)	45	0	45	0%	0	0	0	1247	0	1247	50	103	-53	-4.08%	1,275	28	40%	0	0	0%	24%	2%	20%	9	0	1st VDG,2nd VDG,GMT
22	C T(10)	46	0	46	0%	0	0	0	1192	0	1192	30	91	-61	-4.87%	1,282	26	48%	0	0	0%	22%	9%	11%	8	3	2nd VDG
22	D T(11)	36	0	36	0%	0	0	0	1201	0	1201	81	94	-13	-1.07%	1,268	33	33%	0	0	0%	14%	3%	3%	6	0	
22	w	55	0	55	0%	0	2	-2	1716	0	1716	95	178	-83	-4.61%	1,834	31	35%	61	7	100%	13%	0%	4%	12	4	
		208	0	208	0%	0	2	-2	5988	3 0	5988	286	518	-232	-3.73%	6,330	29	40%	61	7	100%	18%	3%	9%	39	7	_



District Health Assessment for Multiple District 23 through April 2021

To the second	WERHATIONAL TO				Clubs							Meml	bership	1			Member	Strength		Cancella	tion	Re	ports	Finance	Le	eadership
	Status/ trict Number me of Months in Status *	Active Clubs	Clubs in Status Quo		% Status Quo Clubs in Financial Suspensior	Clubs	Cancelled Clubs	Net	Current Members M In Active II Clubs		Current Total Members Count	YTD Add	YTD (i Drop Ad	ncludes ctive and	YTD NetGrowth% (includes Active and Status Quo)	Months Ago	Member	% of Clubs with less than 20 members	Averag Cancelle Club Age	ed Lost Due to	% of Clubs Cancelled for Non-Financia I	% No MMR in 3 Months	% No Officer Report in 12 months	% of Clubs with balance 90+ days	Number of Zone Chairs Recorded	Number District of Officers Region Vacancies Chairs ** Recorded
23 A	١	49	0	49	0%	0	0	0	1260	0	1260	46	83	-37	-2.85%	1,319	26	49%	0	0	0%	14%	2%	8%	15	0
23 E	3	53	0	53	0%	0	0	0	1739	0	1739	110	110	0	0.00%	1,735	33	28%	0	0	0%	25%	0%	2%	7	0
23 (;	56	0	56	0%	0	0	0	1614	0	1614	81	175	-94	-5.50%	1,724	29	38%	0	0	0%	7%	0%	14%	12	4
		158	0	158	0%	0	0	0	4613	0	4613	237	368	-131	-2.76%	4,778	29	38%	0	0	0%	15%	1%	8%	34	4



District Health Assessment for Multiple District 24 through April 2021

CATERNIA!	TIONAL				Clubs							Meml	ership				Member	Strength		Cancella	tion	Re	oorts	Finance	Le	eadership
Name	Status/ Number of Months in Status *	Active Clubs	Clubs in Status Quo		% Status Quo Clubs in Financia Suspensior	Clubs I	Cancelled Clubs	Net	Members I In Active I Clubs		Current Total Members Count	YTD Add	Net YTD (in Drop Act	cludes ive and	YTD NetGrowth% (includes Active and Status Quo)	Months Ago	Member	% of Clubs with less than 20 members	Averaç Cancell Club Age	ed Lost Due to	% of Clubs Cancelled for Non-Financia I	% No MMR in 3 Months	% No Officer Report in 12 months	% of Clubs with balance 90+ days	Number of Zone Chairs Recorded	Number District of Officers Region Vacancies Chairs ** Recorded
24 C		61	0	61	0%	0	7	-7	1390	0	1390	90	161	-71	-4.86%	1,483	23	54%	63	60	100%	25%	5%	3%	13	4
24 I		91	0	91	0%	0	1	-1	2015	0	2015	75	156	-81	-3.86%	2,147	22	56%	97	11	100%	29%	1%	7%	14	6 2nd VDG
24 L		93	0	93	0%	0	2	-2	2502	0	2502	139	231	-92	-3.55%	2,659	27	48%	70	10	50%	24%	4%	11%	18	0
																									<u> </u>	
		245	0	245	0%	0	10	-10	5907	0	5907	304	548	-244	-3.97%	6,289	24	53%	68	81	90%	26%	3%	7%	45	10



District Health Assessment for Multiple District 25 through April 2021

IMTER	WATIONAL				Clubs							Mem	bership)			Member	Strength	1	Cancella	tion	Re	ports	Finance	Le	eadership
	Status/ ct Number of Months in Status *	Active Clubs	Clubs in Status Quo		% Status Quo Clubs in Financia Suspensior	Clubs		Net		Members	Current Total Members Count	YTD Add	YTD (Drop A	includes ctive and	YTD NetGrowth% (includes Active and Status Quo)	Months Ago		% of Clubs with less than 20 members		ed Lost Due to	% of Clubs Cancelled for Non-Financia I	% No MMR in 3 Months	% No Officer Report in 12 months	% of Clubs with balance 90+ days	Number of Zone Chairs Recorded	Number District of Officers Region Vacancies Chairs ** Recorded
25 A	T(11)	48	0	48	3 0%	0	2	-2	1207	0	1207	52	88	-36	-2.90%	1,297	25	38%	51	12	50%	0%	0%	6%	9	0
25 B	T(24)	48	0	48	0%	0	1	-1	1117	0	1117	63	102	-39	-3.37%	1,189	23	50%	99	28	100%	23%	2%	4%	6	0
25 C		55	0	55	0%	0	0	0	1357	0	1357	57	121	-64	-4.50%	1,469	25	53%	0	0	0%	9%	2%	5%	6	0
25 D	T(24)	40	0	40	0%	0	1	-1	1189	0	1189	76	79	-3	-0.25%	1,225	30	40%	64	13	0%	33%	8%	13%	6	2
25 E		56	0	56	0%	1	6	-5	1317	0	1317	120	177	-57	-4.15%	1,395	24	41%	33	62	100%	14%	0%	4%	14	0
25 F		60	0	60	0%	0	0	0	1423	0	1423	46	130	-84	-5.57%	1,525	24	45%	0	0	0%	28%	0%	2%	0	0
25 G		49	0	49	0%	0	1	-1	1271	0	1271	63	115	-52	-3.93%	1,354	26	41%	73	9	100%	16%	0%	0%	6	0 2nd VDG,GMT
		356	0	356	6 0%	1	11	-10	8881	0	8881	477	812	-335	-3.63%	9,454	25	44%	49	124	82%	17%	1%	4%	47	2



District Health Assessment for Multiple District 26 through April 2021

Ĭ	INTERNATION .					Clubs							Meml	bership				Member	Strength	1	Cancella	tion	Re	ports	Finance	Le	eadership
	istrict N lame of	Status/ Number f Months Status *	Active Clubs	Clubs in Status Quo		% Status Quo Clubs in Financial Suspension	Clubs	Cancelled Clubs	Net	Current Members In Active Clubs		Current Total Members Count		Neto YTD (inc Drop Act	cludes ive and	YTD NetGrowth% (includes Active and Status Quo)	Member Count 12 Months Ago		% of Clubs with less than 20 members	Cancelle Club	d Lost Due to	% of Clubs Cancelled for Non-Financia I	% No MMR in 3 Months	% No Officer Report in 12 months	% of Clubs with balance 90+ days	Number of Zone Chairs Recorded	Number District of Officers Region Vacancies Chairs ** Recorded
26	6 M1	T(24)	38	0	38	3 0%	0	1	-1	1046	0	1046	59	72	-13	-1.23%	1,063	28	45%	20	11	100%	47%	13%	21%	8	0
26	6 M2	T(13)	38	0	38	3 0%	0	1	-1	1177	0	1177	49	90	-41	-3.37%	1,249	31	39%	41	0	100%	21%	0%	8%	8	0
26	6 M3	T(24)	54	0	54	i 0%	0	1	-1	1182	0	1182	52	86	-34	-2.80%	1,226	22	50%	37	7	0%	43%	0%	7%	8	0 2nd VDG
26	6 M4	T(23)	55	0	55	5 0%	0	1	-1	1127	0	1127	49	122	-73	-6.08%	1,207	20	49%	45	12	100%	55%	11%	7%	7	0 2nd VDG
26	6 M5	T(24)	44	0	44	ı 0%	0	4	-4	968	0	968	45	135	-90	-8.51%	1,090	22	48%	34	52	50%	27%	0%	9%	4	0
26	6 M6	T(24)	39	0	39	9 0%	0	1	-1	862	0	862	75	89	-14	-1.60%	907	22	44%	81	17	100%	44%	15%	13%	6	0
26	6 M7		36	0	36	6 0%	0	1	-1	1300	0	1300	48	79	-31	-2.33%	1,363	36	42%	82	8	100%	42%	0%	8%	0	0
_			304	0	304	4 0%	0	10	-10	7662	2 0	7662	377	673	-296	-3.72%	8,105	25	46%	44	107	70%	40%	6%	10%	41	0



District Health Assessment for Multiple District 27 through April 2021

WERNATIONAL .			(Clubs							Mem	bership				Member	Strength		Cancellat	ion	Re	ports	Finance	L	eadership
Status/ District Number Name of Months in Status *	Active Clubs	Clubs in Status Quo	Clubs		Clubs		Net	Current Members In Active Clubs	Members		s YTD	Ne YTD (ii Drop Ac	ncludes tive and	YTD NetGrowth% (includes Active and Status Quo)	Months Ago		% of Clubs with less than 20 members	Cancelle Club	Due to	% of Clubs Cancelled for Non-Financia I	% No MMR in 3 Months	% No Officer Report in 12 months	% of Clubs with balance 90+ days	Number of Zone Chairs Recorded	Number District of Officers Region Vacancies Chairs ** Recorded
27 A1	51	0	51	0%	0	1	-1	1850	0	1850	149	119	30	1.65%	1,850	36	27%	4	6	0%	2%	0%	6%	9	0
27 A2	40	0	40	0%	0	1	-1	1365	0	1365	72	114	-42	-2.99%	1,427	34	23%	45	11	100%	18%	0%	5%	8	5
27 B1	63	0	63	0%	0	1	-1	1837	0	1837	115	128	-13	-0.70%	1,888	29	37%	3	0	100%	2%	0%	2%	11	0
27 B2	66	0	66	0%	1	1	0	2133	0	2133	129	175	-46	-2.11%	2,196	32	30%	62	13	100%	8%	0%	2%	8	0 2nd VDG
27 C1	52	0	52	0%	0	0	0	1401	0	1401	74	93	-19	-1.34%	1,438	27	25%	0	0	0%	21%	0%	2%	10	1
27 C2	41	0	41	0%	2	0	2	1384	0	1384	178	90	88	6.79%	1,317	34	29%	0	0	0%	7%	0%	0%	8	0 2nd VDG
27 D1	58	0	58	0%	0	0	0	2046	0	2046	66	126	-60	-2.85%	2,136	35	22%	0	0	0%	12%	0%	2%	12	0
27 D2	48	0	48	0%	0	0	0	1511	0	1511	78	134	-56	-3.57%	1,597	31	25%	0	0	0%	31%	0%	2%	9	5
27 E1	46	0	46	0%	1	0	1	1496	0	1496	65	133	-68	-4.35%	1,611	33	22%	0	0	0%	35%	2%	4%	7	2 2nd VDG
27 E2	45	0	45	0%	0	0	0	1591	0	1591	77	119	-42	-2.57%	1,648	35	27%	0	0	0%	20%	0%	2%	2	6 2nd VDG
	510	0	510	0%	4	4	0	16614	0	16614	1003	1231	-228	-1.35%	17,108	33	27%	28	30	75%	15%	0%	3%	84	19



District Health Assessment for Multiple District 28 through April 2021

TATE	PWATIONAL				Clubs							Memb	pership				Member	Strength	1	Cancella	tion	Rej	ports	Finance	Le	eadership	
	Status/ ct Number e of Months in Status *	Active Clubs	Clubs in Status Quo		% Status Quo Clubs in Financia Suspensior	Clubs	Cancelle Clubs	Net	Current Members In Active Clubs	Members		YTD Add	Net C YTD (inc Drop Activ	ludes ve and	YTD NetGrowth% (includes Active and Status Quo)	Months Ago	Member	% of Clubs with less than 20 members	Cancelle Club Age	ed Lost Due to	% of Clubs Cancelled for Non-Financia I	% No MMR in 3 Months	% No Officer Report in 12 months	% of Clubs with balance 90+ days	Number of Zone Chairs Recorded		District Officers Icancies
28 U	T(24)	27	0	27	0%	0	1	-1	430	0	430	13	47	-34	-7.33%	467	16	74%	69	14	0%	37%	0%	11%	6	0	
28 T	T(24)	26	0	26	0%	0	0	0	538	0	538	12	40	-28	-4.95%	574	21	50%	0	0	0%	69%	0%	8%	1	0	
		53	0	53	0%	0	1	-1	968	0	968	25	87	-62	-6.02%	1,041	18	62%	69	14	0%	53%	0%	9%	7	0	



District Health Assessment for Multiple District 29 through April 2021

The same	PNATIONAL P	Clubs										Memb	ership				Member	Strength		Cancella	tion	Re	oorts	Finance	Le	eadership
	Status/ ct Number e of Months in Status *	Active Clubs	Clubs in Status Quo		% Status Quo Clubs in Financia Suspensior	Clubs	Cancelled Clubs	Net	Members M In Active II Clubs		Current Total Members Count	YTD Add	YTD (inclu Drop Active	rowth N udes e and	YTD letGrowth% (includes Active and Status Quo)	Months Ago		% of Clubs with less than 20 members	Averag Cancelle Club Age	ed Lost Due to	% of Clubs Cancelled for Non-Financia I	% No MMR in 3 Months	% No Officer Report in 12 months	% of Clubs with balance 90+ days	Number of Zone Chairs Recorded	Number District of Officers Region Vacancies Chairs ** Recorded
29 L	T(21)	53	0	53	0%	0	1	-1	1165	0	1165	69	98	-29	-2.43%	1,233	22	58%	8	6	0%	4%	2%	6%	7	0
29 C	T(24)	56	0	56	0%	1	1	0	1085	0	1085	70	91	-21	-1.90%	1,131	19	55%	73	12	100%	0%	0%	14%	9	1 1st VDG
29 I		56	0	56	0%	0	0	0	1522	0	1522	92	82	10	0.66%	1,539	27	38%	0	0	0%	18%	0%	4%	8	0
		165	0	165	0%	1	2	-1	3772	0	3772	231	271	-40	-1.05%	3,903	23	50%	40	18	50%	7%	1%	8%	24	1



District Health Assessment for Multiple District 30 through April 2021

•	WIERNATIONAL P	Clubs										Meml	bership	р			Member	Strength		Cancella	tion	Rep	orts	Finance	Le	eadership	<u> </u>
	Status/ strict Number ame of Months in Status *	Active Clubs	Clubs in Status Quo		% Status Quo Clubs in Financial Suspension	Clubs	Cancelled Clubs	Net	Current Members In Active Clubs			YTD Add	YTD (Drop A	(includes Active and	YTD NetGrowth% (includes Active and Status Quo)	Months Ago	Average Member Count Per Club	% of Clubs with less than 20 members	Cancelled Club	d Lost Due to	% of Clubs Cancelled for Non-Financia I	% No MMR in 3 Months	% No Officer Report in 12 months	% of Clubs with balance 90+ days	Number of Zone Chairs Recorded	of	District Officers Vacancies **
30	M T(24)	48	0	48	0%	0	3	-3	907	0	907	72	78	-6	-0.66%	988	19	60%	51	0	100%	46%	0%	8%	11	0 GL	т
30	s T(24)	44	0	44	0%	0	1	-1	898	0	898	71	117	-46	-4.87%	957	20	57%	78	2	100%	50%	11%	14%	8	0 GL	T,GMT,GST
		92	0	92	0%	0	4	-4	1805	0	1805	143	195	-52	-2.80%	1,945	20	59%	57	2	100%	48%	5%	11%	19	0	



District Health Assessment for Multiple District 31 through April 2021

*	WERHATIONAL .				Clubs							Meml	bership				Member	Strength	_	Cancella	tion	Rep	oorts	Finance	Le	adership
	Status/ trict Number me of Months in Status *	Active Clubs	Clubs in Status Quo		% Status Quo Clubs n Financia Suspension	Clubs	Cancelled Clubs	Net	Members Monday In Active In Clubs		Current Total Members Count		Net(YTD (inc Drop Acti	cludes ve and	YTD NetGrowth% (includes Active and Status Quo)	Months Ago	Average Member Count Per Club	% of Clubs with less than 20 members	Cancelle Club	d Lost Due to	% of Clubs Cancelled for Non-Financia I	% No MMR in 3 Months	% No Officer Report in 12 months	% of Clubs with balance 90+ days	Number of Zone Chairs Recorded	Number District of Officers Region Vacancies Chairs ** Recorded
31	T(24)	55	0	55	0%	0	3	-3	928	0	928	34	113	-79	-7.85%	1,060	17	71%	46	23	67%	45%	11%	11%	10	2
31	T(24)	52	0	52	0%	0	1	-1	1005	0	1005	51	119	-68	-6.34%	1,104	19	62%	62	10	100%	33%	0%	12%	7	0
31 (T(24)	53	0	53	0%	1	1	0	1110	0	1110	108	95	13	1.19%	1,114	21	57%	79	10	100%	19%	0%	6%	11	0 GLT,GMT,GST
31	T(24)	55	0	55	0%	0	2	-2	1015	0	1015	64	95	-31	-2.96%	1,069	18	71%	23	4	50%	42%	0%	16%	10	4
31 3	T(24)	50	0	50	0%	0	1	-1	953	0	955	44	105	-61	-6.00%	1,045	19	60%	4	16	0%	34%	4%	20%	13	7 GMT
		265	0	265	0%	1	8	-7	5011	0	5013	301	527	-226	-4.31%	5,392	19	64%	41	63	63%	35%	3%	13%	51	13



District Health Assessment for Multiple District 32 through April 2021

CHTERNATIONIS .				Clubs							Meml	bership				Member	Strength		Cancellat	tion	Rep	orts	Finance	Le	eadership	
Status/ District Number Name of Months in Status *	Active Clubs	Clubs in Status Quo		% Status Quo Clubs in Financia Suspensior	Clubs		Net	Current Members In Active Clubs	Members	Current Total Members Count	YTD Add	Ne YTD (ii Drop Ac	ncludes tive and	YTD NetGrowth% (includes Active and Status Quo)	Months Ago	Member	% of Clubs with less than 20 members	Cancelle Club	d Lost Due to	% of Clubs Cancelled for Non-Financia I	% No MMR in 3 Months	% No Officer Report in 12 months	% of Clubs with balance 90+ days	Number of Zone Chairs Recorded	Number Distric of Officer Region Vacanci Chairs ** Recorded	rs
32 C	60	0	60	0%	0	1	-1	1363	0	1363	89	132	-43	-3.06%	1,453	23	52%	69	14	100%	22%	0%	5%	7	0	_
32 S	64	0	64	0%	1	4	-3	1655	0	1655	151	206	-55	-3.22%	1,789	26	52%	59	29	100%	34%	2%	13%	11	0 GLT	_
	124	0	124	0%	1	5	-4	3018	0	3018	240	338	-98	-3.15%	3,242	24	52%	61	43	100%	28%	1%	9%	18	0	



District Health Assessment for Multiple District 33 through April 2021

On	RWATIONEL	Clubs										Meml	bership				Member	Strength	1	Cancella	tion	Rej	ports	Finance	Le	eadersl	nip
	Status/ ct Number e of Months in Status *	Active Clubs	Clubs in Status Quo		% Status Quo Clubs n Financia Suspension	Clubs I	Cancelled Clubs	Net	Current Members In Active Clubs		Current Total Members Count	YTD Add	Net YTD (in Drop Act	ncludes tive and	YTD NetGrowth% (includes Active and Status Quo)	Months Ago	Member	% of Clubs with less than 20 members	Average Cancelle Club Age	ed Lost Due to	% of Clubs Cancelled for Non-Financia I	% No MMR in 3 Months	% No Officer Report in 12 months	% of Clubs with balance 90+ days	Number of Zone Chairs Recorded	Numb of Regio Chair Record	Officers n Vacancies s **
33 Y	T(24)	35	0	35	0%	0	1	-1	850	0	850	19	81	-62	-6.80%	941	24	46%	4	0	100%	40%	0%	3%	11		2nd /DG,GLT,GMT GST
33 A		46	0	46	0%	0	0	0	1319	0	1319	33	77	-44	-3.23%	1,386	29	35%	0	0	0%	22%	2%	9%	8	4	
33 N	T(24)	39	0	39	0%	0	1	-1	1151	0	1151	22	81	-59	-4.88%	1,228	30	33%	10	5	100%	18%	5%	8%	7	0	
33 K		47	0	47	0%	0	0	0	1670	0	1670	79	113	-34	-2.00%	1,776	36	30%	0	0	0%	21%	4%	4%	9	5	
33 S		49	0	49	0%	2	1	1	1621	0	1621	131	126	5	0.31%	1,662	33	31%	13	1	100%	24%	4%	6%	14	4	
	_	216	0	216	0%	2	3	-1	6611	0	6611	284	478	-194	-2.85%	6,993	31	34%	9	6	100%	25%	3%	6%	49	13	



District Health Assessment for Multiple District 34 through April 2021

7	WIERNATION IN	Clubs										Meml	bership				Member	Strength	1	Cancella	tion	Re	ports	Finance	Le	eadership
	Status trict Numbe ime of Mont in Statu	r Clubs	Clubs in Status Quo	i	% Status Quo Clubs in Financia Suspension	Clubs	Cancelle Clubs	Net	Members M In Active In Clubs		Current Total Members Count	YTD Add	Ne YTD (ir Drop Ac	ncludes tive and	YTD NetGrowth% (includes Active and Status Quo)	Months Ago	Member	% of Clubs with less than 20 members	Average Cancelle Club Age	d Lost Due to	% of Clubs Cancelled for Non-Financia I	% No MMR in 3 Months	% No Officer Report in 12 months	% of Clubs with balance 90+ days	Number of Zone Chairs Recorded	Number District of Officers Region Vacancies Chairs ** Recorded
34	A T(2	4) 42	0	42	0%	1	4	-3	1055	0	1055	155	170	-15	-1.40%	1,081	25	55%	29	38	75%	43%	2%	5%	12	4
34	B T(2	4) 36	0	36	0%	0	3	-3	736	0	736	65	89	-24	-3.16%	764	20	50%	79	28	67%	50%	0%	8%	10	2 GLT
34 (C T(2	4) 38	0	38	0%	1	3	-2	1021	0	1021	82	112	-30	-2.85%	1,085	27	47%	26	13	67%	24%	5%	13%	10	0 GST
		116	0	116	0%	2	10	-8	2812	0	2812	302	371	-69	-2.40%	2,930	24	51%	43	79	70%	39%	3%	9%	32	6



District Health Assessment for Multiple District 35 through April 2021

To the second	ERNATIONAL	Clubs										Meml	pership				Member	Strength	Cance	llation	Re	ports	Finance	Le	eadership
Distr Nar		Active Clubs	Clubs in Status Quo		% Status Quo Clubs n Financia uspension	Clubs		Net	Members In Active Clubs	Members			Net YTD (in Drop Act	cludes ive and	YTD NetGrowth% (includes Active and Status Quo)	Months Ago		% of Clubs with less than 20 members	Average Membe Cancelled Lost Club Due to Age Cancell Clubs	Cancelled for ed Non-Financia	MMR in	% No Officer Report in 12 months	% of Clubs with balance 90+ days	Number of Zone Chairs Recorded	Number District of Officers Region Vacancies Chairs ** Recorded
35 L	T(23)	63	0	63	0%	4	0	4	1213	0	1213	265	129	136	12.63%	1,181	19	59%	0	0 0%	30%	0%	14%	12	4
35 I	T(12)	47	0	47	0%	0	0	0	1199	0	1199	123	151	-28	-2.28%	1,279	26	40%	0	0 0%	11%	0%	11%	8	0
35 O		52	0	52	0%	2	2	0	1255	0	1255	261	187	74	6.27%	1,256	24	44%	17 1	7 100%	29%	0%	6%	8	0
35 N		55	0	55	0%	0	3	-3	1322	0	1322	250	156	94	7.65%	1,354	24	45%	60 2	2 67%	16%	2%	15%	12	2
		217	0	217	0%	6	5	1	4989	0	4989	899	623	276	5.86%	5,070	23	48%	42 3	9 80%	22%	0%	12%	40	6



District Health Assessment for Multiple District 36 through April 2021

TATERI	ATIONAL	Clubs										Meml	bership				Member	Strength		Cancella	tion	Rep	orts	Finance	Le	adership	<u> </u>
	Status/ t Number of Months in Status *	Active Clubs	Clubs in Status Quo		% Status Quo Clubs n Financia uspension	Clubs	Cancelled Clubs	Net	Current Members In Active Clubs		Current Total Members Count		Ne YTD (ir Drop Ac	ncludes tive and	YTD NetGrowth% (includes Active and Status Quo)	Months Ago	Average Member Count Per Club	% of Clubs with less than 20 members	Cancelle Club	d Lost Due to	% of Clubs Cancelled for Non-Financia I	% No MMR in 3 Months	% No Officer Report in 12 months	% of Clubs with balance 90+ days	Number of Zone Chairs Recorded	of	District Officers Vacancies **
36 O	T(24)	36	0	36	0%	0	1	-1	883	0	883	81	124	-43	-4.64%	947	25	53%	28	29	100%	28%	6%	14%	6	0	
36 R	T(24)	32	0	32	0%	0	2	-2	697	0	697	23	70	-47	-6.32%	754	22	59%	29	19	50%	38%	3%	3%	0	0 2nd	I VDG
36 E	T(24)	32	0	32	0%	0	1	-1	658	0	658	47	75	-28	-4.08%	708	21	53%	7	15	0%	31%	0%	9%	6	1	
36 G	T(24)	30	0	30	0%	0	0	0	765	0	765	44	87	-43	-5.32%	861	26	50%	0	0	0%	0%	0%	0%	7	1 2nd VD0	I G,GLT,GST
		130	0	130	0%	0	4	-4	3003	0	3003	195	356	-161	-5.09%	3,270	23	54%	23	63	50%	25%	2%	7%	19	2	



District Health Assessment for Multiple District 38 through April 2021

INTER	WATIONAL	Clubs										Mem	bership				Member	Strength	Cancell	ation	Re	ports	Finance	L	eaders	hip
	Status/ ct Number e of Months in Status *	Active Clubs	Clubs in Status Quo		% Status Quo Clubs n Financia suspension	Clubs	Cancelle Clubs	Net	Current Members In Active Clubs		Current Total Members Count	YTD Add	Net YTD (in Drop Act	ncludes tive and	YTD NetGrowth% (includes Active and Status Quo)	Months Ago	Member	% of Clubs with less than 20 members	Average Members Cancelled Lost Club Due to Age Cancelle Clubs	s % of Clubs Cancelled for d Non-Financia I	% No MMR in 3 Months	% No Officer Report in 12 months	% of Clubs with balance 90+ days	Number of Zone Chairs Recorded	Numl of Regi Chai Recor	Officers on Vacancies irs **
38 L	T(24)	38	0	38	0%	0	0	0	790	0	790	32	64	-32	-3.89%	830	21	45%	0 0	0%	16%	3%	5%	6	1	2nd VDG,GLT,GMT ,GST
38 I	T(24)	33	0	33	0%	0	2	-2	795	0	795	34	72	-38	-4.56%	839	24	52%	61 10	100%	30%	0%	3%	7	0	1st VDG,2nd VDG
38 O	T(24)	24	0	24	0%	0	1	-1	755	0	755	34	61	-27	-3.45%	796	31	42%	55 8	100%	21%	0%	13%	4	0	GMT
38 N	T(24)	28	0	28	0%	0	1	-1	698	0	698	28	44	-16	-2.24%	736	25	50%	18 3	100%	14%	0%	0%	5	0	GST
		123	0	123	0%	0	4	-4	3038	3 0	3038	128	241	-113	-3.59%	3,201	25	47%	49 21	100%	20%	1%	5%	22	1	



District Health Assessment for Multiple District 39 through April 2021

To the second	TERNATIONAL	Clubs									Meml	pership				Member	Strength		Cancella	tion	Rep	oorts	Finance	Le	eadership	
	Status/ rict Number ne of Months in Status *	Active Clubs	Clubs in Status Quo		% Status Quo Clubs in Financia Suspensior	Clubs	Cancelled Clubs	Net	Current Members In Active Clubs		Current Total Members Count	YTD Add	Net YTD (in Drop Act	cludes ive and	YTD NetGrowth% (includes Active and Status Quo)	Months Ago	Member	% of Clubs with less than 20 members	Cancelle Club	d Lost Due to	% of Clubs Cancelled for Non-Financia I	% No MMR in 3 Months	% No Officer Report in 12 months	% of Clubs with balance 90+ days	Number of Zone Chairs Recorded	Number District of Officers Region Vacancies Chairs ** Recorded
39 V	T(24)	32	0	32	0%	0	3	-3	846	0	846	47	84	-37	-4.19%	916	26	34%	18	22	67%	50%	0%	9%	6	1
39 E	T(24)	23	0	23	0%	1	0	1	397	0	397	37	38	-1	-0.25%	405	17	70%	0	0	0%	52%	0%	4%	6	0 2nd VDG
		55	0	55	0%	1	3	-2	1243	0	1243	84	122	-38	-2.97%	1,321	23	49%	18	22	67%	51%	0%	7%	12	1



District Health Assessment for Multiple District 40 through April 2021

TATER	ATIONAL	Clubs										Meml	bership				Member	Strength	١	Cancella	tion	Rep	oorts	Finance	Le	eadership	
	Status/ et Number of Months in Status *	Active Clubs	Clubs in Status Quo		% Status Quo Clubs in Financia Suspensior	Clubs		Net	Current Members In Active Clubs	Members	Current Total Members Count	YTD Add	YTD (inclu Drop Active	rowth I udes e and	YTD NetGrowth% (includes Active and Status Quo)	Months Ago	Member	% of Clubs with less than 20 members	Cancelle Club Age	d Lost Due to	% of Clubs Cancelled for Non-Financia I	% No MMR in 3 Months	% No Officer Report in 12 months	% of Clubs with balance 90+ days	Number of Zone Chairs Recorded		District Officers acancies **
40 N	T(24)	24	0	24	0%	0	2	-2	480	0	480	29	33	-4	-0.83%	499	20	58%	7	7	50%	46%	0%	4%	7	1 GST	
40 S	T(24)	25	0	25	0%	0	1	-1	428	0	428	19	40	-21	-4.68%	463	17	68%	92	9	100%	40%	0%	16%	8	0	
		49	0	49	0%	0	3	-3	908	0	908	48	73	-25	-2.68%	962	19	63%	35	16	67%	43%	0%	10%	15	1	



District Health Assessment for Multiple District 43 through April 2021

WIERWATION AS	Clubs										Mem	bership)			Member	Strength		Cancella	tion	Rep	oorts	Finance	Le	eadership	
Status/ District Number Name of Months in Status *	Active Clubs	Clubs in Status Quo		% Status Quo Clubs in Financia Suspensior	Clubs		Net	Current Members In Active Clubs	Members	Current Total Members Count	YTD Add	YTD (Drop A	includes ctive and	YTD NetGrowth% (includes Active and Status Quo)	Months Ago	Member	% of Clubs with less than 20 members	Cancelle Club	d Lost Due to	% of Clubs Cancelled for Non-Financia I	% No MMR in 3 Months	% No Officer Report in 12 months	% of Clubs with balance 90+ days	Number of Zone Chairs Recorded		**
District 43 K	69	0	69	0%	0	1	-1	1868	0	1868	87	173	-86	-4.40%	2,016	27	41%	37	6	0%	35%	1%	14%	9	4	
43 Y	84	0	84	0%	0	5	-5	1821	0	1821	90	202	-112	-5.79%	1,965	22	55%	49	60	20%	40%	5%	5%	10	3	
	153	0	153	0%	0	6	-6	3689	0	3689	177	375	-198	-5.09%	3,981	24	48%	47	66	17%	38%	3%	9%	19	7	



District Health Assessment for Multiple District 44 through April 2021

•	WIERNATIONAL TO	Clubs										Meml	bership				Member	Strength		Cancellat	tion	Rej	ports	Finance	Le	eadersh	ip
	Status/ strict Number ame of Months in Status *	Active Clubs	Clubs in Status Quo		% Status Quo Clubs in Financia Suspensior	Clubs	Cancelled Clubs	Net	Current Members In Active Clubs		Current Total Members Count	YTD Add	Net YTD (in Drop Act	cludes tive and	YTD NetGrowth% (includes Active and Status Quo)	Months Ago	Member	% of Clubs with less than 20 members	Cancelle Club	d Lost Due to	% of Clubs Cancelled for Non-Financia I	% No MMR in 3 Months	% No Officer Report in 12 months	% of Clubs with balance 90+ days	Number of Zone Chairs Recorded	Numbe of Region Chairs Recorde	Officers 1 Vacancies 2 **
44	N T(24)	43	0	43	0%	0	0	0	1050	0	1050	61	105	-44	-4.02%	1,107	24	44%	0	0	0%	40%	2%	12%	7	0 2	nd VDG
44	H T(24)	39	0	39	0%	0	0	0	1212	0	1212	99	65	34	2.89%	1,186	31	44%	0	0	0%	13%	5%	10%	7	0	
		82	0	82	0%	0	0	0	2262	0	2262	160	170	-10	-0.44%	2,293	28	44%	0	0	0%	27%	4%	11%	14	0	



District Health Assessment for Multiple District 49 through April 2021

To.	TERNATIONAL	Clubs										Meml	ership				Member	Strength		Cancella	tion	Rep	oorts	Finance	Le	adership
	Status/ rict Number ne of Months in Status *	Active Clubs	Clubs in Status Quo	Clubs	% Status Quo Clubs n Financial Suspension	Clubs	Cancelled Clubs	Net	Current Members M In Active II Clubs	/lembers	Current Total Members Count	YTD Add	Net YTD (in Drop Act	cludes ive and	YTD NetGrowth% (includes Active and Status Quo)	Months Ago	Average Member Count Per Club	% of Clubs with less than 20 members	Cancelle Club	d Lost Due to	% of Clubs Cancelled for Non-Financia I	% No MMR in 3 Months	% No Officer Report in 12 months	% of Clubs with balance 90+ days	Number of Zone Chairs Recorded	Number District of Officers Region Vacancies Chairs ** Recorded
49 A	T(24)	33	0	33	0%	0	3	-3	1117	0	1117	146	243	-97	-7.99%	1,231	34	21%	22	35	0%	33%	0%	15%	6	0 GLT,GMT,GST
49 B	T(24)	20	0	20	0%	0	1	-1	640	0	640	67	64	3	0.47%	659	32	0%	13	25	100%	35%	0%	20%	6	0 GST
		53	0	53	0%	0	4	-4	1757	0	1757	213	307	-94	-5.08%	1,890	33	13%	19	60	25%	34%	0%	17%	12	0



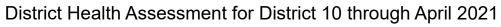
District Health Assessment for Multiple District 51 through April 2021

TATER	VATIONAL	Clubs										Meml	bership				Member	Strength	1	Cancella	tion	Re	ports	Finance	Le	eadership
	Status/ ct Number e of Months in Status *	Active Clubs	Clubs in Status Quo		% Status Quo Clubs in Financia Suspensior	Clubs	Cancelled Clubs	Net	Members M In Active I Clubs		Current Total Members Count	YTD Add	Net YTD (in Drop Act	cludes tive and	YTD NetGrowth% (includes Active and Status Quo)	Months Ago	Member	% of Clubs with less than 20 members	Cancelle Club	ed Lost Due to	% of Clubs Cancelled for Non-Financia I	% No MMR in 3 Months	% No Officer Report in 12 months	% of Clubs with balance 90+ days	Number of Zone Chairs Recorded	Number District of Officers Region Vacancies Chairs ** Recorded
51 O		44	0	44	0%	0	3	-3	1556	0	1556	125	118	7	0.45%	1,580	35	18%	39	40	33%	7%	2%	11%	9	4
51 E	T(24)	30	0	30	0%	0	2	-2	641	0	641	36	116	-80	-11.10%	690	21	53%	2	48	0%	30%	0%	37%	6	1
51 C	T(24)	27	1	28	100%	0	0	0	811	25	836	63	57	6	0.72%	837	30	32%	0	0	0%	18%	0%	18%	7	0
		101	1	102	100%	0	5	-5	3008	25	3033	224	291	-67	-2.16%	3,107	30	32%	24	88	20%	17%	1%	21%	22	5



District Health Assessment for Multiple District 60 through April 2021

CHTERNATIONES	Clubs										Meml	bership				Member	Strength		Cancella	tion	Rep	ports	Finance	L(eadership	
Status/ District Number Name of Months in Status *	Active Clubs	Clubs in Status Quo		% Status Quo Clubs in Financia Suspensior	Clubs		Net	Current Members In Active Clubs	Members	Current Total Members Count	YTD Add	Ne YTD (ir Drop Ac	ncludes tive and	YTD NetGrowth% (includes Active and Status Quo)	Months Ago	Member	with less	Cancelle Club	d Lost Due to	% of Clubs Cancelled for Non-Financia I	% No MMR in 3 Months	% No Officer Report in 12 months	% of Clubs with balance 90+ days	Number of Zone Chairs Recorded		District Officers /acancies **
60 A	58	0	58	0%	0	1	-1	1605	0	1605	163	122	41	2.62%	1,578	28	21%	31	17	0%	12%	0%	26%	9	4	
60 B	60	0	60	0%	0	0	0	1965	0	1965	199	61	138	7.55%	1,859	33	13%	0	0	0%	8%	0%	18%	11	4	
	118	0	118	0%	0	1	-1	3570	0	3570	362	183	179	5.28%	3,437	30	17%	31	17	0%	10%	0%	22%	20	8	



MERIATIONAL STATES				Clubs							Mem	bership				Membei	Strength	1	Cancella	tion	Re	ports	Finance	Le	eadership
Status/ District Number Name of Months in Status *	Active Clubs	Clubs in Status Quo		% Status Quo Clubs in Financia Suspension	Clubs		Net	Current Members I In Active I Clubs	/lembers		YTD Add	NetO YTD (inc Drop Acti	ludes ve and	YTD NetGrowth% (includes Active and Status Quo)	Months Ago		% of Clubs with less than 20 members	Cancelle Club Age	ed Lost Due to	% of Clubs Cancelled for Non-Financia I	% No MMR in 3 Months	% No Officer Report in 12 months	% of Clubs with balance 90+ days	Number of Zone Chairs Recorded	Number District of Officers Region Vacancies Chairs ** Recorded
10	53	0	53	0%	0	2	-2	1327	0	1327	57	99	-42	-3.07%	1,411	25	42%	60	12	100%	34%	0%	4%	10	0
	53	0	53	0%	0	2	-2	1327	0	1327	57	99	-42	-3.07%	1,411	25	42%	60	12	100%	34%	0%	4%	10	0



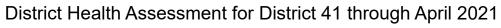
District Health Assessment for District 15 through April 2021

•	WERNATIONAL .	Clubs									Memb	ership			Member	Strength	C	Cancellat	tion	Rej	oorts	Finance	Le	eadership	<u> </u>	
	Status/ istrict Number lame of Months in Status *	Active Clubs	Clubs in Status Quo		% Status Quo Clubs in Financial Suspension	Clubs	Clubs	Net	Members I In Active		Current Total Members Count		YTD (included Drop Active	wth NetGrowt	h% Count 1: s Months nd Ago	Count		Cancelled Club	Lost Due to	% of Clubs Cancelled for Non-Financia I	% No MMR in 3 Months	% No Officer Report in 12 months	% of Clubs with balance 90+ days	Number of Zone Chairs Recorded	of	District Officers Vacancies **
15	T(24)	40	0	40	0%	0	0	0	931	0	931	66	105	-39 -4.02%	6 1,000	23	63%	0	0	0%	48%	0%	10%	7	0	
		40	0	40	0%	0	0	0	931	0	931	66	105	-39 -4.02%	, 1,000	23	63%	0	0	0%	48%	0%	10%	7	0	

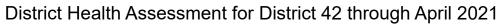


District Health Assessment for District 37 through April 2021

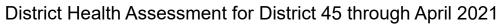
WERNATIONES.				Clubs							Meml	bership			Member	Strength		Cancella	tion	Rej	oorts	Finance	Le	eadership	
Status/ District Number Name of Months in Status *	Active Clubs	Clubs in Status Quo		% Status Quo Clubs in Financial Suspension	Clubs	Cancelled Clubs	Net	Members I In Active			YTD Add	YTD (includ Drop Active a	YTD wth NetGrowth% es (includes nd Active and uo) Status Quo	6 Count 12 Months Ago	Count	% of Clubs with less than 20 members	Cancelle Club	ed Lost Due to	% of Clubs Cancelled for Non-Financia I	% No MMR in 3 Months	% No Officer Report in 12 months	% of Clubs with balance 90+ days	Number of Zone Chairs Recorded		District Officers acancies
37	66	0	66	0%	0	1	-1	1612	0	1612	91	112	-21 -1.29%	1,673	24	41%	67	8	0%	30%	0%	5%	13	4	
	66	0	66	0%	0	1	-1	1612	0	1612	91	112	-21 -1.29%	1,673	24	41%	67	8	0%	30%	0%	5%	13	4	



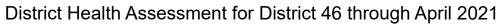
WIERWATIONAL P	Clubs										Meml	bership)			Member	Strength		Cancella	tion	Rep	oorts	Finance	Le	eadership	
Status/ District Number Name of Months in Status *	Active Clubs	Clubs in Status Quo		% Status Quo Clubs in Financia Suspensio	Clubs		Net	Current Members M In Active I Clubs	lembers/		YTD Add	YTD (Drop A	includes ctive and	YTD NetGrowth% (includes Active and Status Quo)	Count 12 Months Ago		% of Clubs with less than 20 members	Cancelle Club	ed Lost Due to	% of Clubs Cancelled for Non-Financia I	% No MMR in 3 Months	% No Officer Report in 12 months	% of Clubs with balance 90+ days	Number of Zone Chairs Recorded	Number Distri of Office Region Vacano Chairs ** Recorded	ers
41	71	0	71	0%	0	2	-2	1923	0	1923	56	164	-108	-5.32%	2,078	27	41%	76	17	50%	37%	11%	14%	11	0	
	71	0	71	0%	0	2	-2	1923	0	1923	56	164	-108	-5.32%	2,078	27	41%	76	17	50%	37%	11%	14%	11	0	



4	AVIERNATIONAL .	Clubs										Meml	pership				Member	Strength		Cancella	tion	Rej	oorts	Finance	Le	eaders	hip
	Status/ strict Number ame of Months in Status *	Active Clubs	Clubs in Status Quo		% Status Quo Clubs in Financia Suspensior	Clubs	Cancelled Clubs	Net	Current Members I In Active I Clubs			YTD Add	YTD (inclu Drop Active	owth Neudes (e and A	YTD etGrowth% (includes Active and tatus Quo)			% of Clubs with less than 20 members	Cancelle Club	ed Lost Due to	% of Clubs Cancelled for Non-Financia I	% No MMR in 3 Months	% No Officer Report in 12 months	% of Clubs with balance 90+ days	Number of Zone Chairs Recorded	Numb of Regio Chair Record	Officers on Vacancies rs **
42	T(24)	26	0	26	0%	0	2	-2	1056	0	1056	47	110	-63	-5.63%	1,138	41	31%	40	22	50%	42%	0%	15%	5	2	GLT,GST
		26	0	26	0%	0	2	-2	1056	0	1056	47	110	-63	-5.63%	1,138	41	31%	40	22	50%	42%	0%	15%	5	2	



	WIERNATIONAL	Clubs										Meml	pership				Member	Strength	n Cancellation			Reports		Finance	Le	eadership	
	Status/ strict Number ame of Months in Status *	Active Clubs	Clubs in Status Quo		% Status Quo Clubs in Financia Suspension	Clubs		Net	Current Members I In Active I Clubs	/lembers	Total		YTD (inclu Drop Active	owth NetCudes (in	ncludes tive and	Count 12 Months Ago	Average Member Count Per Club	% of Clubs with less than 20 members	Cancelle Club	ed Lost Due to	% of Clubs Cancelled for Non-Financia I	% No MMR in 3 Months	% No Officer Report in 12 months	% of Clubs with balance 90+ days	Number of Zone Chairs Recorded	Number Distri of Office Region Vacand Chairs ** Recorded	ers
45	T(24)	32	0	32	0%	0	0	0	1018	0	1018	51	79	-28 -2	2.68%	1,048	32	31%	0	0	0%	22%	6%	0%	8	1	
		32	0	32	0%	0	0	0	1018	0	1018	51	79	-28 -2	2.68%	1,048	32	31%	0	0	0%	22%	6%	0%	8	1	



To the second	TERNATIONAL				Clubs							Mem	bership			Membei	r Strength		Cancella	tion	Reports		Finance	Le	adership	
	Status/ rict Number ne of Months in Status *	Active Clubs	Clubs in Status Quo		% Status Quo Clubs in Financial Suspensior	Clubs	Cancelled Clubs	Net	Current Members I In Active I Clubs	Members	Current Total Members Count	YTD Add	YTD (included) Drop Active	wth NetGrowth	% Count 12 Months I Ago		Clubs with less	Averag Cancello Club Age	ed Lost Due to	% of Clubs Cancelled for Non-Financia I	% No MMR in 3 Months	% No Officer Report in 12 months	% of Clubs with balance 90+ days	Number of Zone Chairs Recorded		District Officers acancies
46	T(24)	42	0	42	0%	1	1	0	978	0	978	134	131	3 0.31%	1,001	23	45%	8	31	100%	24%	2%	12%	12	4	
		42	0	42	0%	1	1	0	978	0	978	134	131	3 0.31%	1,001	23	45%	8	31	100%	24%	2%	12%	12	4	



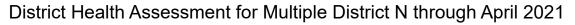
District Health Assessment for District 50 through April 2021

CHTERNATIONIS				Clubs							Mem	bership			Member	Strength	Cancellation			Reports		Finance	Le	eadership	
Status/ District Number Name of Months in Status *	Active Clubs	Clubs in Status Quo		% Status Quo Clubs in Financia Suspensior	Clubs I		Net		Members		YTD Add	YTD (included) Drop Active	wth NetGrowth	% Count 12 Months d Ago		with less	Cancelle Club	ed Lost Due to	% of Clubs Cancelled for Non-Financia I	% No MMR in 3 Months	% No Officer Report in 12 months	% of Clubs with balance 90+ days	Number of Zone Chairs Recorded	Number D of O Region Vac Chairs Recorded	Officers
50	58	0	58	0%	0	1	-1	1565	0	1565	182	118	64 4.26%	1,593	27	40%	4	5	0%	14%	2%	10%	14	0	
	58	0	58	0%	0	1	-1	1565	0	1565	182	118	64 4.26%	1,593	27	40%	4	5	0%	14%	2%	10%	14	0	



District Health Assessment for Multiple District 19 through April 2021

MIERI	ATIONAL				Clubs							Mem	bership)			Membei	r Strength	1	Cancella	tion	Re	ports	Finance	Leadership	
	Status/ t Number of Months in Status *	Active Clubs	Clubs in Status Quo		% Status Quo Clubs in Financia Suspension	Clubs	Cancelled Clubs	Net	Members In Active Clubs		Current Total Members Count		YTD (i Drop A	includes ctive and	YTD NetGrowth% (includes Active and Status Quo)	Months Ago	Average Member Count Per Club	% of Clubs with less than 20 members		ed Lost Due to	% of Clubs Cancelled for Non-Financia I	% No MMR in 3 Months	% No Officer Report in 12 months	% of Clubs with balance 90+ days	Number of Zone Chairs Recorded	Number District of Officers Region Vacancies Chairs ** Recorded
19 B	T(24)	30	0	30	0%	0	1	-1	632	0	632	35	82	-47	-6.92%	705	21	57%	22	5	100%	13%	0%	10%	6	0 2nd VDG
19 C	T(10)	43	0	43	3 0%	0	0	0	1212	0	1212	84	117	-33	-2.65%	1,328	28	37%	0	0	0%	5%	0%	9%	6	0
19 D	T(24)	15	0	15	5 0%	1	0	1	364	0	364	43	31	12	3.41%	350	24	40%	0	0	0%	0%	0%	0%	5	0
19 E	T(13)	27	0	27	0%	0	0	0	787	0	787	48	81	-33	-4.02%	842	29	37%	0	0	0%	0%	0%	0%	7	0 2nd VDG
19 F	T(23)	44	0	44	0%	0	1	-1	1091	0	1091	40	108	-68	-5.87%	1,210	25	48%	3	21	0%	23%	14%	9%	2	0 2nd VDG,GMT
19 G	T(12)	39	0	39	0%	0	0	0	1196	0	1196	88	121	-33	-2.69%	1,261	31	49%	0	0	0%	8%	0%	8%	4	0
19 H		20	0	20	0%	0	1	-1	739	0	739	35	51	-16	-2.12%	802	37	20%	19	9	100%	5%	0%	0%	5	0
19 I	T(24)	6	0	6	6 0%	0	0	0	214	0	214	21	26	-5	-2.28%	217	36	17%	0	0	0%	0%	0%	0%	0	0 2nd VDG
		224	0	224	0%	1	3	-2	6235	5 0	6235	394	617	-223	-3.45%	6,715	28	42%	14	35	67%	9%	3%	6%	35	0



MITERNATIONAL				Clubs							Mem	bership				Member	Strength		Cancella	tion	Re	ports	Finance	Le	eadership	,
Status/ District Number Name of Months in Status *	Active Clubs	Clubs in Status Quo		% Status Quo Clubs in Financia Suspension	Clubs		Net	Current Members In Active Clubs	Members		YTD Add	Neto YTD (inc Drop Act	cludes ive and	YTD NetGrowth% (includes Active and Status Quo)	Months Ago	Member	% of Clubs with less than 20 members	Averag Cancelle Club Age	ed Lost Due to	% of Clubs Cancelled for Non-Financia I	MMR in	% No Officer Report in 12 months	% of Clubs with balance 90+ days	Number of Zone Chairs Recorded	Number of Region Chairs Recorded	District Officers Vacancies **
N 1	3	0	3	8 0%	0	0	0	174	0	174	9	22	-13	-6.95%	187	58	0%	0	0	0%	0%	0%	0%	13	0	
	3	0	3	0%	0	0	0	174	0	174	9	22	-13	-6.95%	187	58	0%	0	0	0%	0%	0%	0%	13	0	

^{* -} District Status: P - Provisional, T - Transitional.

^{** -} District Officers Vacancies: DG - District Governor, 1st VDG - First Vice District Governor, 2nd VDG - Second Vice District Governor.